
# Product Range United Kingdom



The Global Leader in High Performance Bearing Solutions



an EnPro Industries company



# The Global Leader in High Performance Bearing Solutions

Setting the industry standards as the global leader in high performance bearing solutions, GGB is dedicated to supplying customers worldwide with both standard and customized plain bearings. With over 1,100 employees globally, GGB's dedicated team of experts has the experience and expertise to provide innovative, reliable and effective solutions.

GGB's wide choice of product materials includes metal-polymer, solid polymer, filament wound, metal bearings, bushing blocks and thrust plates as well as specialized housings and assemblies all available in standard or custom sizes and shapes, and manufactured to precise specifications. Application experts work alongside our customers from start to finish, assisting in the design, material selection, testing, manufacture, assembly and installation to find the ideal bearing solution for even the most challenging applications.

Our products are used in tens of thousands of critical applications every day on our planet. It is always our goal to provide superior, high-quality solutions for our customers' needs, no matter where those demands take our products. From space vehicles to golf carts and virtually everything in between; we offer the industry's most extensive range of high performance, maintenance-free bearing solutions for a multitude of applications:

- Aerospace
- Construction
- Agricultural
- Oil & Gas
- Automotive
- Compressors
- On & Gas
  Energy
- Fluid Power
- Primary Metals

General Industrial

Recreation



# The GGB Advantage

# Lower System Cost

GGB bearings reduce shaft costs by eliminating the need for hardening and machining grease paths. Their compact, one-piece construction provides space and weight savings and simplifies assembly.

# Low Friction, High Wear Resistance

Low coefficients of friction eliminate the need for lubrication, while providing smooth operation, reducing wear and extending service life. Low friction also eliminates the effects of stick-slip or "stiction" during start up.

# Maintenance-Free

GGB bearings are self-lubricating, making them ideal for applications requiring long bearing life without continuous maintenance, as well as operating conditions with inadequate or no lubrication.

# Environmental

Greaseless, lead-free GGB bearings comply with increasingly stringent environmental regulations such as the EU RoHS directive restricting the use of hazardous substances in certain types of electrical and electronic equipment.

# **Customer Support**

GGB's flexible production platform and extensive supply network assure quick turnaround and timely deliveries. In addition, we offer local applications engineering and technical support.

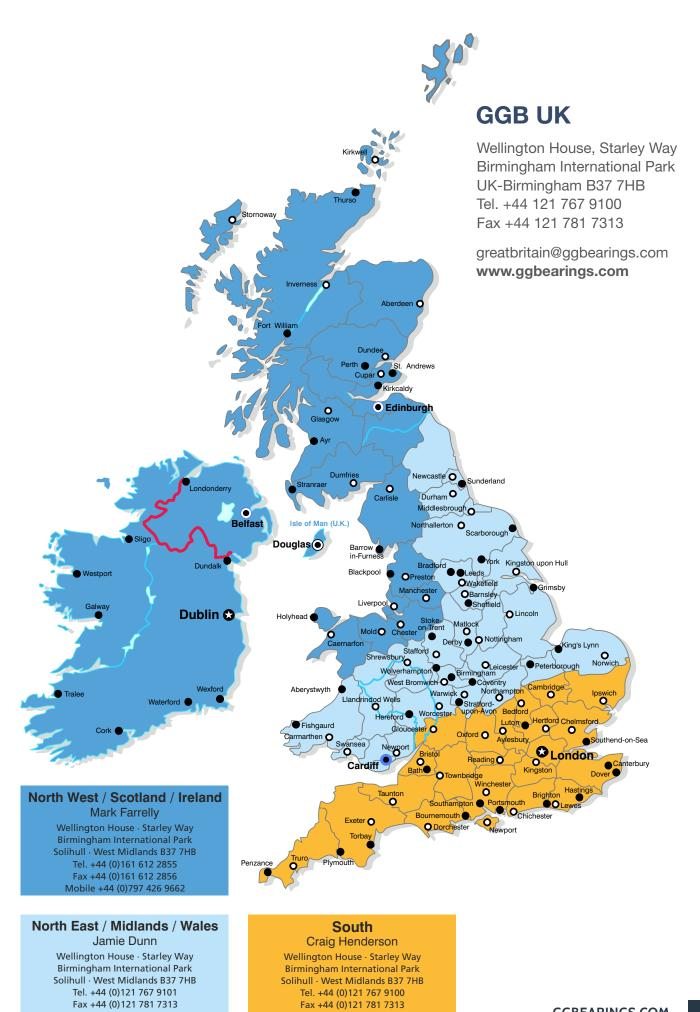
# Trademarks

GGB<sup>®</sup>, DP4<sup>®</sup>, DP4-B<sup>™</sup>, DU<sup>®</sup>, DU-B<sup>™</sup>, DP10<sup>™</sup>, DP11<sup>™</sup>, DP31<sup>™</sup>, DX<sup>®</sup>, DX<sup>®</sup>10, HI-EX<sup>®</sup>, DTS10<sup>®</sup>, DS<sup>™</sup>, EP<sup>®</sup>, EP<sup>®</sup>12, EP<sup>®</sup>22, EP<sup>®</sup>43, EP<sup>®</sup>44, EP<sup>®</sup>63, EP<sup>®</sup>64, EP<sup>®</sup>73, EP<sup>®</sup>79, FLASH-CLICK<sup>®</sup>, KA<sup>™</sup>Glacetal, Multilube<sup>™</sup>, GAR-MAX<sup>®</sup>, SBC<sup>™</sup>, GAR-FIL<sup>™</sup>, HSG<sup>™</sup>, MLG<sup>™</sup>, HPMB<sup>®</sup>, HPM<sup>™</sup>, HPF<sup>™</sup>, MEGALIFE, Multifil<sup>™</sup>, SICAL<sup>®</sup>3, SICAL<sup>®</sup>3D, PICAL<sup>®</sup>2, PICAL<sup>®</sup>3, GGB-CSM<sup>®</sup>, GGB-CBM<sup>®</sup>, GGB-SZ<sup>™</sup>, DB<sup>™</sup>, SY<sup>™</sup>, SP<sup>™</sup>, UNI<sup>™</sup> and MINI<sup>™</sup> are registered trademarks or trademarks, as the case may be, of GGB and its affiliates.

Other product and company names mentioned in this brochure may be the trademarks of their respective owners.

Any use of GGB's trademarks without GGB's prior written permission is strictly prohibited.

EXALIGN<sup>™</sup> is a product of Cryptic Arvis Ltd., Leicester, UK



Mobile +44 (0)7903 400 508

Mobile +44 (0)771 505 6127

GGBEARINGS.COM

5

# The Highest Standards in Quality

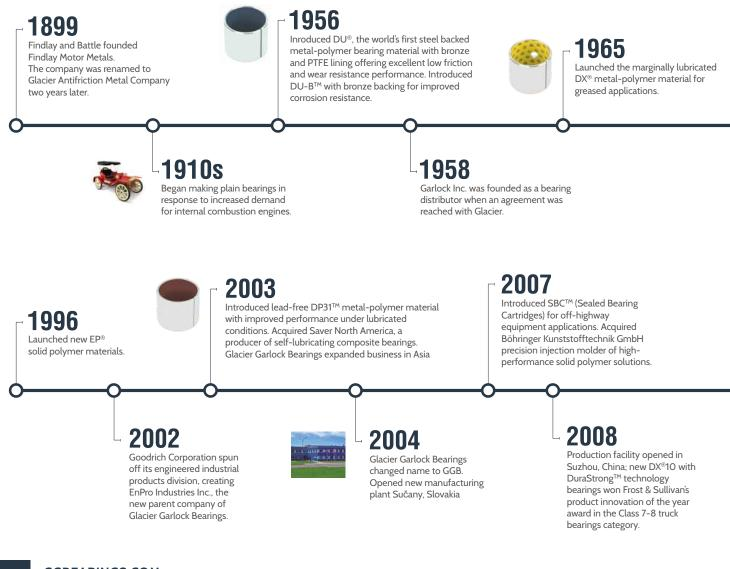
Our world-class manufacturing plants in the United States, Brazil, China, Germany, France and Slovakia are certified in quality and excellence according to ISO 9001, TS 16949, ISO 14001, ISO 50001 and OHSAS 18001. This allows us to access the industry's best practices while aligning our management system with global standards.

For a complete listing of our certifications, please visit our website: www.ggbearings.com/en/company/certificates



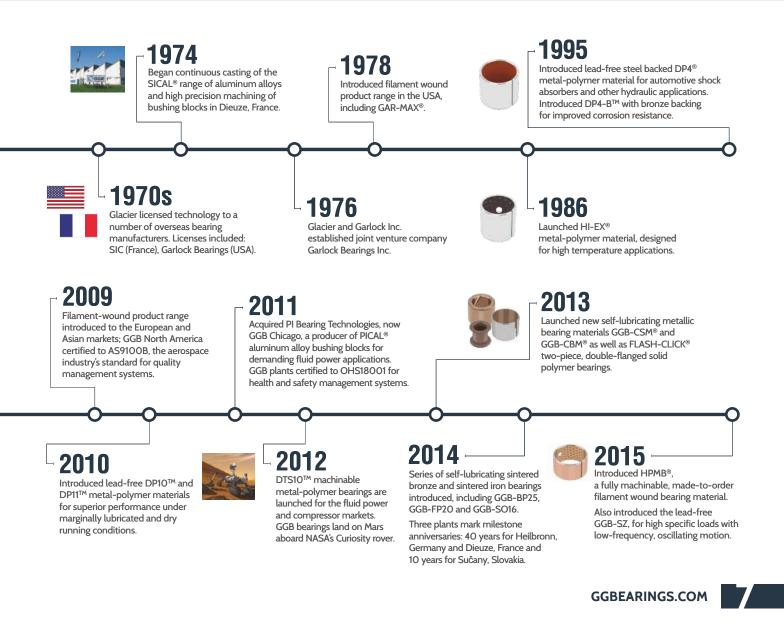
# A Long History of Innovation

From our modest beginnings over 115 years ago, GGB grew through innovation and technical expertise to become the world's leading manufacturer of plain bearing solutions.



6





# Product Range > Overview of Bearing Materials & Products

Material Name	Metal-Polymer Materials	Working Conditions	Page
DP4 <sup>®</sup>	Steel + Porous Bronze Sinter + PTFE + Fillers	self lubricating, low-maintenance	11
DP4-B™	Bronze + Porous Bronze Sinter + PTFE + Fillers	self lubricating, corrosion resistant	12
DU®	Steel + Porous Bronze Sinter + PTFE + Pb	self lubricating	13
DU-B™	Bronze + Porous Bronze Sinter + PTFE + Pb	self lubricating, corrosion resistant	14
DP10™	Steel + Porous Bronze Sinter + PTFE + Solid Lubricants	self lubricating, low-maintenance	15
DP11™	Steel + Porous Bronze Sinter + PTFE + Solid Lubricants + Fillers	self lubricating, low-maintenance	16
DP31™	Steel + Porous Bronze Sinter + PTFE + Fluoropolymer + Fillers	low-maintenance	17
DX®	Steel + Porous Bronze Sinter + POM with Lubrication indents	low-maintenance	18
DX®10	Steel + Porous Bronze Sinter + High Tech Polymer with or without Lubrication indents	low-maintenance	19
HI-EX <sup>®</sup>	Steel + Porous Bronze Sinter + PEEK + PTFE + Fillers	low-maintenance	20
DTS10®	Steel + Porous Bronze Sinter + PTFE + Fillers	low-maintenance, machinable	21
DS™	Steel + Porous Bronze Sinter + POM Modified	self lubricating, low-maintenance	22

Material Name	Solid Polymer Materials	Working Conditions	Page
EP®	PA6.6T + Solid Lubricant + Fillers	self lubricating	23
EP®12	POM + Solid Lubricant	self lubricating	24
EP <sup>®</sup> 22	PBT + Solid Lubricant	self lubricating	25
EP®43	PPS + Solid Lubricant + Fillers	self lubricating	26
EP <sup>®</sup> 44	PPS + Solid Lubricant + Fillers	self lubricating	27
EP <sup>®</sup> 63	PEEK + Solid Lubricant + Fillers	self lubricating	28
EP®64	PEEK + Solid Lubricant + Fillers	self lubricating	29
EP®73	PAI + Solid Lubricant + Fillers	self lubricating	30
EP®79	PAI + Solid Lubricant + Fillers	self lubricating	31
KA™Glacetal	POM + Solid Lubricant	self lubricating, low-maintenance	32
Multilube™	POM + Solid Lubricant + Fillers	self lubricating	33

Material Name	Filament Wound Materials	Working Conditions	Page
GAR-MAX®	Continuous wound PTFE and high-strength fibers encapsulated in an internally lubricated, high temperature filled epoxy resin sliding layer + continuous wound fiberglass encapsulated in a high temperature epoxy resin	self lubricating	34
GAR-FIL™	Proprietary filled PTFE tape liner + continuous wound fiberglass encapsulated in a high temperature epoxy resin	self lubricating	35
HSG™	Continuous wound PTFE and high-strength fibers encapsulated in an internally lubricated, high temperature filled epoxy resin sliding layer + continuous wound fiberglass encapsulated in a high temperature epoxy resin	self lubricating	36
MLG™	Continuous wound PTFE and high-strength fibers encapsulated in an internally lubricated, high temperature filled epoxy resin sliding layer + continuous wound fiberglass encapsulated in a high temperature epoxy resin	self lubricating	37
HPMB® NEW	Machinable continuous wound PTFE and high-strength fibers encapsulated in an internally lubricated, high temperature filled epoxy resin sliding layer + continuous wound fiberglass encapsulated in a high temperature epoxy resin	self lubricating	38
HPM™	Continuous wound PTFE and high-strength fibers encapsulated in an internally lubricated, high temperature filled epoxy resin sliding layer + continuous wound fiberglass encapsulated in a high temperature epoxy resin	self lubricating	39
HPF™	Proprietary filled PTFE tape liner + continuous woven cloth laminate impregnated and cured with epoxy resin	self lubricating	40
MEGALIFEXT	Proprietary filled PTFE tape liner on both sides + continuously woven layer of filament glass fiber encapsulated in a high temperature epoxy resin	self lubricating	41
Multifil™	PTFE + proprietary filler system	self lubricating	42
SBC <sup>™</sup> with GAR-MAX <sup>®</sup>	Composite material with sealing SBC bearings are available with GAR-MAX are sealed to exclude containments. SBC are optionally available with a steel outer shell.	self lubricating, low-maintenance	43
SBC <sup>™</sup> with HSG <sup>™</sup>	Composite material with sealing SBC bearings are available with HSG are sealed to exclude containments. SBC are optionally available with a steel outer shell.	self lubricating, low-maintenance	44

Material Name	Bushing Blocks & Thrust Plates	Working Conditions	Page
SICAL <sup>®</sup> 3	Aluminum alloys, for use with different GGB cylindrical bushes	depends on bearing material	45
SICAL <sup>®</sup> 3D	Aluminum alloys, for use with different GGB cylindrical bushes	depends on bearing material	45
PICAL <sup>®</sup> 2	Aluminum alloys, for use with different GGB cylindrical bushes	depends on bearing material	46
PICAL <sup>®</sup> 3	Aluminum alloys, for use with different GGB cylindrical bushes	depends on bearing material	46

Material Name	Metal & Bimetal	Working Conditions	Page
GGB-CSM®	Powder metallurgical monometallic bearing material (bronze, nickel or iron-based) + solid graphite lubricant, MoS <sub>2</sub>	self lubricating	47
GGB-CBM®	Thin walled powder metallurgical bimetal bearing material stainless steel, carbon steel or bronze with bronze + based backing): + solid graphite lubricant	self lubricating	48
GGB-BP25	Sintered bronze impregnated with oil, similar to SINT A 50, impregnation group 1	self lubricating	49
GGB-FP20	Steel alloy sinter impregnated with oil, similar to SINT A 10, impregnation group 1	self lubricating	50
GGB-SO16	Sintered steel alloy impregnated with oil	self lubricating	51
GGB-SZ™ <mark>NEW</mark>	Steel backing and lead-free bronze overlay	low maintenance	52
SY™	Steel backing and leaded bronze overlay + CuPb10Sn10	low maintenance	53
SP™	Steel backing and leaded bronze overlay + CuPb26Sn2	low maintenance	54
DB™	Dry bearing material: cast bronze + solid lubricant inserts	self lubricating	55
Solid Bronze	Solid bronze alloy bearings	conventional lubrication	56

Material Name	Bearing Assemblies	Working Conditions	Page
UNI™	Self-aligning bearing housings	self lubricating	57
MINI™	Self-aligning bearing housings	self lubricating	58
EXALIGN™	Self-aligning bearing housings	self lubricating	59

# Product Range > Additional Information

	Page
Special Parts	60
Data Sheet	61
Product Information	62
Fabrication	63

GGBEARINGS.COM

# **DP4® Bearing Material**



# STRUCTURE

Metal-Polymer Composite Material

# CHARACTERISTICS



- Good wear and low friction performance over a wide range of loads, speeds and temperatures in dry running conditions
- Very good performance in lubricated applications
- Good performance in greased applications
- Suitable for linear, oscillating and rotating movements
- Lead-free material compliant to EVL, WEEE, and RoHS specifications
- Approved to standard DIN EN 1797: 2002-02 and ISO 21010: 2004-04 (Cryogenic Vessels – Gas/Material Compatibility) for piping, valves, fittings and other components in both gaseous and liquid oxygen for up to maximum temperature of 60°C and oxygen pressure of 25 bars. Contact GGB for further details.

# AVAILABILITY

#### Bearing forms available in standard dimensions

- Cylindrical bushes Flanged bushes Flanged Washers
- Sliding plates
   Thrust washers

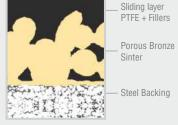
**Bearing forms made to order:** Standard forms in special dimensions, half-bearings, special shapes obtained by stamping or deep drawing, bearings with locating notches, lubricant holes and machined/stamped grooves, customized bearing designs

# **APPLICATIONS**

**Automotive:** Braking systems, clutches, gearbox and transmissions, hinges: door, bonnet, boot, cabriolet roof tops, pedals; pumps: axialpiston, radial piston, gear and vane; seat mechanisms, steering systems, struts and shock absorbers, wiper systems, etc.

**Industrial:** Aerospace, agricultural equipment, construction equipment, food and beverage, material handling equipment, forming machines: metal, plastic and rubber; office equipment, medical and scientific equipment, packaging equipment, pneumatic and hydraulic cylinders, pumps and motors, railroad and tramways, textile machinery, valves, etc.

# Microsection



Operating Performance	
Dry	Good
Oil lubricated	Very Good
Grease lubricated	Good
Water lubricated	Fair
Process fluid lubricated	Good

## DP4® Technical Data

Bearing Properties		Units	Value
General			
Maximum load, p	Static Dynamic	N/mm² N/mm²	250 140
Operating temperature	Min Max	0° O°	- 200 280
Coefficient of linear thermal expansion	Parallel to the surface Normal to the surface	10 <sup>-6</sup> /K 10 <sup>-6</sup> /K	11 30
Dry			
Maximum sliding speed, U		m/s	2,5
Maximum pU factor		N/mm <sup>2</sup> x m/s	1,0
Coefficient of friction f			0,04 - 0,25
Oil Lubricated			
Maximum sliding speed, U		m/s	5,0
Maximum pU factor		N/mm <sup>2</sup> x m/s	10,0
Coefficient of friction f			0,02 - 0,08
Recommendations			
Shaft surface roughness, Ra	Dry Lubricated	μm μm	0,3 - 0,5 ≤ 0,05 -0,4*
Shaft surface hardness	Unhardened acceptable, improved bearing life	HB	> 200

# DP4-B<sup>™</sup> Bearing Material



# STRUCTURE

**Metal-Polymer Composite Material** 

## **CHARACTERISTICS**



- Good wear and low friction performance over a wide range of loads, speeds and temperatures in dry running conditions
- Very good performance in lubricated applications
- · Good performance in greased applications
- · Suitable for linear, oscillating and rotating movements
- Bronze back offers improved corrosion resistance in humid/saline environments
- Lead-free material compliant to EVL, WEEE, and RoHS specifications

# AVAILABILITY

#### Bearing forms available in standard dimensions

- Cylindrical bushes Flanged bushes
- · Sliding plates

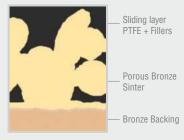
**Bearing forms made to order:** Standard forms in special dimensions, thrust washers, flanged thrust washers, half-bearings, special shapes obtained by stamping or deep drawing, bearings with locating notches, lubricant holes and machined / stamped grooves

# **APPLICATIONS**

**Industrial:** Aerospace, agricultural equipment, construction equipment, material handling equipment, forming machines metal, plastic and rubber; office equipment, medical and scientific equipment, packaging equipment, pneumatic and hydraulic cylinders, pumps and motors, railroad and tramways, textilemachinery, valves, etc.

**Others:** Civil engineering, marine and offshore equipment, other applications in water or in outdoor environments, etc.

#### Microsection



Operating Performance	
Dry	Good
Oil lubricated	Very Good
Grease lubricated	Good
Water lubricated	Good
Process fluid lubricated	Good

# DP4-B<sup>™</sup> Technical Data

Bearing Properties		Units	Value
General			
Maximum load, p	Static Dynamic	N/mm² N/mm²	140 140
Operating temperature	Min Max	0° O°	- 200 280
Coefficient of linear thermal expansion	Parallel to the surface Normal to the surface	10 <sup>-6</sup> /K 10 <sup>-6</sup> /K	18 36
Dry			
Maximum sliding speed, U		m/s	2,5
Maximum pU factor		N/mm <sup>2</sup> x m/s	1,0
Coefficient of friction f			0,04 - 0,25*
Oil Lubricated			
Maximum sliding speed, U		m/s	5,0
Maximum pU factor		N/mm <sup>2</sup> x m/s	10,0
Coefficient of friction f			0,02 - 0,08
Recommendations			
Shaft surface roughness, Ra	Dry Lubricated	μm μm	$\begin{array}{c} 0,3 \  \ 0,5 \\ \leq 0,05 \  0,4^{\star} \end{array}$
Shaft surface hardness	Unhardened acceptable, improved bearing life	HB	> 200

# DU<sup>®</sup> Bearing Material



# STRUCTURE

Metal-Polymer Composite Material

# CHARACTERISTICS

- Very good wear and low friction performance over a wide range of loads, speeds and temperatures in dry running conditions
- Suitable for lubricated applications
- · Suitable for linear, oscillating and rotating movements

# AVAILABILITY

#### Bearing forms available in standard dimensions

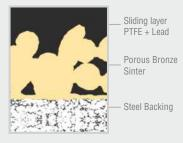
- Cylindrical bushes Flanged bushes Flanged Washers
- Sliding plates
   Thrust washers

**Bearing forms made to order:** Standard forms in special dimensions, half-bearings, special shapes obtained by stamping or deep drawing, customized bearing designs

# **APPLICATIONS**

**Industrial:** Aerospace, agricultural equipment, construction equipment, food and beverage, material handling equipment, forming machines: metal, plastic and rubber; office equipment, medical and scientific equipment, packaging equipment, pneumatic and hydraulic cylinders, pumps and motors, railroad and tramways, textile machinery, valves, etc.

#### Microsection



Operating Performance	
Dry	Very Good
Oil lubricated	Good
Grease lubricated	Fair
Water lubricated	Fair
Process fluid lubricated	Fair

For Superior Performance	
Dry	DP4 / DP11
Oil lubricated	DP4 / DP31
Grease lubricated	DP4 / DX
Water lubricated	DP4-B
Process fluid lubricated	DP4 / DP31

## DU<sup>®</sup> Technical Data

Bearing Properties		Units	Value
General			
Maximum load, p	Static Dynamic	N/mm² N/mm²	250 140
Operating temperature	Min Max	0° O°	- 200 280
Coefficient of linear thermal expansion	Parallel to the surface Normal to the surface	10 <sup>-6</sup> /K 10 <sup>-6</sup> /K	11 30
Dry			
Maximum sliding speed, U		m/s	2,5
Maximum pU factor		N/mm <sup>2</sup> x m/s	1,8
Coefficient of friction f			0,02 - 0,25*
Oil Lubricated			
Maximum sliding speed, U		m/s	5,0
Maximum pU factor		N/mm <sup>2</sup> x m/s	5,0
Coefficient of friction f			0,02 - 0,12
Recommendations			
Shaft surface roughness, Ra	Dry Lubricated	μm μm	$\begin{array}{c} 0,3 \  \ 0,5 \\ \leq 0,05 \  0,4^{\star} \end{array}$
Shaft surface hardness	Unhardened acceptable, improved bearing life	HB	> 200

# DU-B<sup>™</sup> Bearing Material



# STRUCTURE

**Metal-Polymer Composite Material** 

# CHARACTERISTICS

- Very good wear and low friction performance over a wide range of loads, speeds and temperatures in dry running conditions
- · Suitable for lubricated applications
- · Suitable for linear, oscillating and rotating movements
- Bronze back offers improved corrosion resistance in humid/saline environments
- Approved to standard EN1337-2 for structural bearings for civil engineering

# AVAILABILITY

#### Bearing forms available in standard dimensions

- Cylindrical bushes Flanged bushes
- Sliding plates

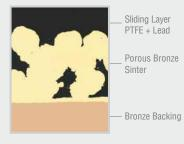
**Bearing forms made to order:** Standard forms in special dimensions, thrust washers, flanged thrust washers, half-bearings, special shapes obtained by stamping or deep drawing, customized bearing designs

# **APPLICATIONS**

**Industrial:** Aerospace, agricultural equipment, construction equipment, material handling equipment, forming machines metal, plastic and rubber; office equipment, medical and scientific equipment, packaging equipment, pneumatic and hydraulic cylinders, pumps and motors, railroad and tramways, textile machinery, valves, etc.

**Others:** Marine and offshore equipment, other applications in water or in outdoor environments

#### Microsection



Verv Good
iony acca
Good
Fair
Good
Fair

For Superior Performance	
Dry	DP4-B
Oil lubricated	DP4-B
Grease lubricated	DP4-B
Water lubricated	DP4-B
Process fluid lubricated	DP4-B

# DU-B<sup>™</sup> Technical Data

Bearing Properties		Units	Value
General			
Maximum load, p	Static Dynamic	N/mm² N/mm²	140 140
Operating temperature	Min Max	°C ℃	- 200 280
Coefficient of linear thermal expansion	Parallel to the surface Normal to the surface	10 <sup>-6</sup> /K 10 <sup>-6</sup> /K	18 36
Dry			
Maximum sliding speed, U		m/s	2,5
Maximum pU factor		N/mm <sup>2</sup> x m/s	1,8
Coefficient of friction f			0,02 - 0,25*
Oil Lubricated			
Maximum sliding speed, U		m/s	5,0
Maximum pU factor		N/mm <sup>2</sup> x m/s	5,0
Coefficient of friction f			0,02 - 0,12
Recommendations			
Shaft surface roughness, Ra	Dry Lubricated	μm μm	0,3 - 0,5 ≤ 0,05 -0,4*
Shaft surface hardness	Unhardened acceptable, improved bearing life	HB	> 200

# DP10<sup>™</sup> Bearing Material



# STRUCTURE

Metal-Polymer Composite Material

# CHARACTERISTICS



- Good wear and low friction performance over a wide range of loads, speeds and temperatures in dry running conditions
- Very good performance in lubricated applications particularly in marginally lubricated applications
- · Suitable for linear, oscillating and rotating movements
- Lead-free material compliant to EVL, WEEE, and RoHS specifications

# AVAILABILITY

#### Bearing forms available in standard dimensions

- Cylindrical bushes Flanged bushes
- Sliding plates
   Thrust washers

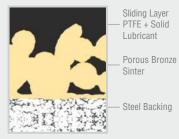
**Bearing forms made to order:** Standard forms in special dimensions, half-bearings, special shapes obtained by stamping or deep drawing, bearings with locating notches, lubricant holes and machined/stamped grooves, customized bearing designs

# APPLICATIONS

**Automotive:** Braking systems, clutches, hinges – door, bonnet, boot, cabriolet roof tops, pedals, pumps – axial, piston, gear, vane, seat mechanisms, steering systems, struts and shock absorbers, wiper systems, etc.

**Industrial:** Agricultural equipment, compressors – scroll and reciprocating, construction equipment, food and beverage, material handling equipment, forming machines – metal, plastic and rubber, office equipment, medical and scientific equipment, packaging equipment, pneumatic and hydraulic cylinders, pumps and motors, railroad and tramways, textile machinery, valves, etc.

#### Microsection



<b>Operating Performance</b>	
Dry	Good
Oil lubricated	Good
Grease lubricated	Fair
Water lubricated	Not recommended
Process fluid lubricated	Fair

For Superior Performance		
Grease lubricated	DP4 / DX	
Water lubricated	DP4-B	
Process fluid lubricated	DP4 / DP31	

# DP10<sup>™</sup> Technical Data

Bearing Properties		Units	Value
General		Cinto	Fundo
Maximum load, p	Static Dynamic	N/mm <sup>2</sup> N/mm <sup>2</sup>	250 140
Operating temperature	Min Max	O° O°	- 200 280
Coefficient of linear thermal expansion	Parallel to the surface Normal to the surface	10 <sup>-6</sup> /K 10 <sup>-6</sup> /K	11 30
Dry			
Maximum sliding speed, U		m/s	2,5
Maximum pU factor		N/mm <sup>2</sup> x m/s	1,0
Coefficient of friction f			0,03 - 0,25*
Oil Lubricated			
Maximum sliding speed, U		m/s	5,0
Maximum pU factor		N/mm <sup>2</sup> x m/s	10,0
Coefficient of friction f			0,02 - 0,08
Recommendations			
Shaft surface roughness, Ra	Dry Lubricated	μm μm	$\begin{array}{c} 0,3 \  \ 0,5 \\ \leq 0,05 \ 0,4^{*} \end{array}$
Shaft surface hardness	Unhardened acceptable, improved bearing life	HB	> 200



# DP11<sup>™</sup> Bearing Material



## STRUCTURE

**Metal-Polymer Composite Material** 

## CHARACTERISTICS



- Very good wear and low friction performance over a wide range of loads, speeds and temperatures in dry running conditions
- Particularly suited to dry applications with high frequency and low amplitude oscillating movements
- Suitable for linear, oscillating and rotating movements
- Lead-free material compliant to EVL, WEEE, and RoHS specifications

# AVAILABILITY


**Bearing forms made to order:** Cylindrical bushes, flanged bushes, thrust washers, flanged thrust washers, sliding plates, half-bearings, special shapes obtained by stamping or deep drawing, customized bearing designs

## **APPLICATIONS**

**Automotive:** Belt tensioners, clutches, dual mass fly-wheels, pulley dampers, etc.

**Industrial:** Applications with high frequency and low amplitude oscillating movements

#### Microsection



<b>Operating Performance</b>	
Dry	Very Good
Oil lubricated	Good
Grease lubricated	Fair
Water lubricated	Not recommended
Process fluid lubricated	Fair

For Superior Performance	
Grease lubricated	DP4 / DX
Water lubricated	DP4-B
Process fluid lubricated	DP4 / DP31

# DP11<sup>™</sup> Technical Data

DI II lecifical Data			
Bearing Properties		Units	Value
General			
Maximum load, p	Static Dynamic	N/mm² N/mm²	250 140
Operating temperature	Min Max	0° 0°	- 200 280
Coefficient of linear thermal expansion	Parallel to the surface Normal to the surface	10 <sup>-6</sup> /K 10 <sup>-6</sup> /K	11 30
Dry			
Maximum sliding speed, U		m/s	2,5
Maximum pU factor		N/mm <sup>2</sup> x m/s	1,0
Coefficient of friction f			0,04 - 0,25*
Oil Lubricated			
Maximum sliding speed, U		m/s	5,0
Maximum pU factor		N/mm <sup>2</sup> x m/s	10,0
Coefficient of friction f			0,02 - 0,08
Recommendations			
Shaft surface roughness, Ra	Dry Lubricated	μm μm	$\begin{array}{c} 0,3 \  \ 0,5 \\ \leq 0,05 \  0,4^{\star} \end{array}$
Shaft surface hardness	Unhardened acceptable, improved bearing life	HB	> 200

# DP31<sup>™</sup> Bearing Material



# STRUCTURE

Metal-Polymer Composite Material

# CHARACTERISTICS



- Excellent low friction and wear resistance performance in lubricated applications
- Excellent flow erosion and cavitation resistance
- Very good fatigue strength
- Lead-free material compliant to EVL, WEEE, and RoHS specifications

# AVAILABILITY

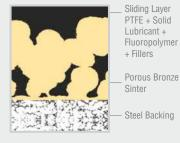
**Bearing forms made to order:** Cylindrical bushes, flanged bushes, thrust washers, flanged thrust washers, sliding plates, half-bearings, bearings with locating notches, lubricant holes and machined/stamped grooves, customized bearing designs

# **APPLICATIONS**

**Automotive:** Air conditioning compressors, gearbox and transmissions, heavy duty struts and shock absorbers, high performance pumps: axial piston, radial piston, gear, vane, etc.

**Industrial:** Compressors: scroll and reciprocating; pneumatic and hydraulic cylinders, high performance pumps axial piston, radial piston, gear, vane, etc.

#### Microsection




Operating Performance	
Dry	Fair
Oil lubricated	Very Good
Grease lubricated	Fair
Water lubricated	Fair
Process fluid lubricated	Good

For Superior Performance	
Dry	DP4 / DP11
Grease lubricated	DP4 / DX
Water lubricated	DP4-B

# DP31<sup>™</sup> Technical Data

Bearing Properties		Units	Value
General			
Maximum load, p	Static Dynamic	N/mm² N/mm²	250 140
Operating temperature	Min Max	3° 3°	- 200 280
Coefficient of linear thermal expansion	Parallel to the surface Normal to the surface	10⁻ <sup>6</sup> /K 10⁻ <sup>6</sup> /K	11 30
Oil Lubricated			
Maximum sliding speed, U		m/s	10,0
Maximum pU factor		N/mm <sup>2</sup> x m/s	10,0
Coefficient of friction f			0,01 - 0,05
Recommendations			
Shaft surface roughness, Ra	Lubricated	μm	$\leq 0,05$ -0,4*
Shaft surface hardness	Unhardened acceptable, improved bearing life	HB	> 200

# DX<sup>®</sup> Bearing Material



# STRUCTURE

**Metal-Polymer Composite Material** 

## **CHARACTERISTICS**



- Marginally lubricated bearing material for grease or oil lubricated applications
- Standard parts contain grease indents in the sliding layer; plain sliding layer available by request
- Optimum performance under relatively high loads and low speeds
- · Suitable for linear, oscillating and rotating movements
- Wide range of parts available from stockand liquid oxygen for up to maximum temperature of 60°C and oxygen pressure of 25 bars. Contact GGB for further details.

# AVAILABILITY

#### Bearing forms available in standard dimensions

- Cylindrical bushes Thrust washers
- Sliding plates

**Bearing forms made to order:** Standard forms in special dimensions, half-bearings, special shapes obtained by stamping, bearings with locating notches, lubricant holes and machined grooves, customized bearing designs

# **APPLICATIONS**

**Automotive:** Steering gear, power steering, pedal bushes, seat slides, king-pin bushes, tailgate pivots, brake caliper bushes, etc.

**Industrial:** Mechanical handling and lifting equipment, machine slides, hydraulic cylinders, hydraulic motors, ski-lifts, pneumatic equipment, medical equipment, textile machinery, agricultural equipment, scientific equipment, etc.

#### Microsection



Operating Performance	
Dry	Poor
Oil lubricated	Good
Grease lubricated	Very Good
Water lubricated	Poor
Process fluid lubricated	Poor

GAR-MAX / HSG /

DP4 / HI-EX / GAR-FIL

GAR-FIL / MLG HPM / HPF / DP4-B

# DX<sup>®</sup> Technical Data

Bearing Properties		Units	Value
General			
Maximum load, p	Static Dynamic	N/mm² N/mm²	140 70
Operating temperature	Min Max	0° O°	- 40 130
Coefficient of linear thermal expansion	Parallel to the surface Normal to the surface	10 <sup>-6</sup> /K 10 <sup>-6</sup> /K	11 29
Grease Lubricated			
Maximum sliding speed, U		m/s	2,5
Maximum pU factor		N/mm <sup>2</sup> x m/s	2,8
Coefficient of friction f			0,06 - 0,12
Recommendations			
Shaft surface roughness, Ra		μm	≤ 0,4
Shaft surface hardness	Normal For longer service life	HB	> 200 > 350

\* Depending on operating conditions

For Superior Performance

Water lubricated Process fluid

lubricated

Dry

# DX®10 Bearing Material



# STRUCTURE

Metal-Polymer Composite Material

# CHARACTERISTICS

- · Perfect for heavy duty and harsh environments
- Excellent chemical resistance
- Excellent erosion resistance
- Good fatigue strength
- Good wear performance
- Can be broached for tighter tolerance
- Lead-free material compliant to EVL, RoHS and WEEE specifications

# AVAILABILITY

**Bearing forms made to order:** Cylindrical bushes, thrust washers, sliding plates, half-bearings, special shapes obtained by stamping, bearings with locating notches, lubricant holes and machined grooves, customized bearing designs

# APPLICATIONS

**General:** Greased or oiled applications with high load, high temperature, and contamination; ideal for replacing bi-metal or bronze bushings to achieve improved wear performance

Automotive: King pins, oil pumps

**Industrial:** Piston pumps, agriculture equipment, construction, lift and cranes, small reciprocating bushing

#### Microsection



Operating Performance	
Dry	Fair
Oil lubricated	Very Good
Grease lubricated	Very Good
Water lubricated	Poor
Process fluid lubricated	Fair

# For Superior Performance Dry GAR-MAX / HSG / GAR-FIL / MLG Water lubricated HPF / HPM / DP4-B Process fluid lubricated DP4 / HI-EX / GAR-FIL

# DX®10 Technical Data

RoHS

Bearing Properties		Units	Value
General			
Maximum load, p	Static Dynamic	N/mm² N/mm²	250 140
Operating temperature	Min Max	0° 0°	- 40 175
Grease Lubricated			
Maximum sliding speed, U		m/s	2,5
Maximum pU factor		N/mm <sup>2</sup> x m/s	2,8
Coefficient of friction f			0,01 - 0,1
Oil Lubricated			
Maximum sliding speed, U		m/s	10,0
Maximum pU factor		N/mm <sup>2</sup> x m/s	2,8
Coefficient of friction f			0,01 - 0,06
Recommendations			
Shaft surface roughness, Ra		μm	≤ 0,4
Shaft surface hardness	Normal For longer service life	HB	> 200 > 350

\* Depending on operating conditions

9

# **HI-EX® Bearing Material**



# STRUCTURE

**Metal-Polymer Composite Material** 

# **CHARACTERISTICS**



- Marginally lubricated bearing material with good wear resistance under thin film conditions
- Standard bearings supplied with indents for optimum retention and distribution of the lubricant over the sliding layer
- Available with non-indented overlay for hydrodynamic applications
- Rated for high temperature use up to 250°C / 480°F
- Suitable for use with low viscosity fluids
- · Good chemical resistance
- Lead-free material compliant to EVL, RoHS and WEEE specifications

# AVAILABILITY

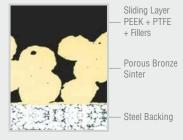
**Bearing forms made to order:** Cylindrical bushes, thrust washers, sliding plates, half-bearings, special shapes obtained by stamping, bearings with locating notches, lubricant holes and machined grooves, customized bearing designs

## **APPLICATIONS**

Automotive: Diesel fuel pumps, ABS equipment

**Industrial:** Hydraulic motors and pumps, agricultural equipment, wind energy equipment, yaw and teeter bearings

#### Microsection



Operating Performance	
Dry	Fair
Oil lubricated	Good
Grease lubricated	Very Good
Water lubricated	Good
Process fluid lubricated	Good

 For Superior Performance

 Dry
 GAR-MAX / HSG / GAR-FIL / MLG

# HI-EX® Technical Data

Bearing Properties		Units	Value
General			
Maximum load, p	Static Dynamic	N/mm² N/mm²	140 100
Operating temperature	Min Max	°C ℃	- 150 250
Coefficient of linear thermal expansion	Parallel to the surface Normal to the surface	10 <sup>-6</sup> /K 10 <sup>-6</sup> /K	11 29
Grease Lubricated			
Maximum sliding speed, U		m/s	2,5
Maximum pU factor		N/mm <sup>2</sup> x m/s	2,8
Coefficient of friction f			0,08 - 0,12
Oil Lubricated			
Maximum sliding speed, U		m/s	10,0*
Maximum pU factor		N/mm <sup>2</sup> x m/s	10,0*
Coefficient of friction f			0,03 - 0,08
Recommendations			
Shaft surface roughness, Ra		μm	$\leq$ 0,05 - 0,4*
Shaft surface hardness	Normal For longer service life	HB	> 200 > 350

# DTS10<sup>™</sup> Bearing Material



# STRUCTURE

**Metal-Polymer Composite Material** 

# **CHARACTERISTICS**



**AVAILABILITY** 

bearing designs

**APPLICATIONS** 

Bearing forms made to order: Standard forms in special

Industrial: Compressors: scroll and reciprocating, pumps and

dimensions, half-bearings, special shapes obtained by stamping or deep drawing, bearings with locating notches, lubricant holes and machined/stamped grooves, customized

- The first polymer-lined bearing for lubricated conditions offering low friction and high wear resistance that is designed to be machined on-site for tight tolerances
- · Excellent wear resistance and low friction in lubricated hydraulic applications
- Excellent chemical resistance, fatigue strength, cavitation and flow erosion resistance, and good behavior in dry start-up conditions
- · A minimum overlay thickness of 0.1 mm permits, under carefully controlled conditions, machining of the assembled bore for improved dimensional tolerance and reduced geometric defects, while retaining a thin layer of PTFE sliding surface
- Compatible with most standard machining processes including turning, broaching, reaming, and milling


Fair

Fair

Fair

· Lead-free material compliant to EVL, RoHS and WEEE specifications

#### Microsection



## **Operating Performance** Dry Oil lubricated Excellent Grease lubricated Water lubricated

Process fluid lubricate	ed Good
For Superior Performa	ance
Dry	GAR-MAX / HSG / GAR-FIL / MLG
Grease lubricated	DX / DX10

Water lubricated

# DTS10<sup>™</sup> Technical Data

Bearing Properties		Units	Value
General			
Maximum load, p	Static	N/mm <sup>2</sup>	140
Operating temperature	Min Max	°C ℃	- 200 280
Fluid Lubricated			
Maximum sliding speed, U		m/s	10
Maximum pU factor		N/mm <sup>2</sup> x m/s	100
Coefficient of friction f			0,01 - 0,08
Recommendations			
Shaft surface roughness, Ra		μm	$\leq$ 0,05 - 0,2*
Shaft surface hardness		HB	> 200

\* Depending on operating conditions

HPM / HPF / DP4-B



# DS<sup>™</sup> Bearing Material



## STRUCTURE

**Metal-Polymer Composite Material** 

## CHARACTERISTICS



- Self-lubricating bearing material for operation in mixed film lubrication conditions
- Sliding layer is machinable (ca. 0,4 mm above bronze sinter layer)
- Resistant to fretting corrosion damage to the shaft under low amplitude oscillating movements
- Similar in performance to DX<sup>®</sup> but with lower friction

## AVAILABILITY

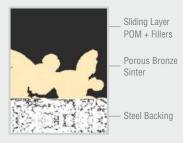
**Bearing forms made to order:** Cylindrical bushes, thrust washers, sliding plates, half-bearings, special shapes obtained by stamping, customized bearing designs

# **APPLICATIONS**

**Automotive:** Steering gear, power steering, pedal bushes, seat slides, king-pin bushes, tailgate pivots, brake caliper bushes, etc.

**Industrial:** Mechanical handling and lifting equipment, machine slides, hydraulic cylinders, hydraulic motors, ski lifts, pneumatic equipment, medical equipment, textile machinery, agricultural equipment, scientific equipment, etc.

#### Microsection



Operating Performance	
Dry	Good
Oil lubricated	Very Good
Grease lubricated	Very Good
Water lubricated	Poor
Process fluid lubricated	Poor

For Superior Performance		
Water lubricated	HPM / HPF / DP4-B	
Process fluid lubricate	d DP4 / GAR-FIL / HI-EX	

#### DS<sup>™</sup> Technical Data

Bearing Properties		Units	Value
		UIIIIS	value
General			
Maximum load, p	Static Dynamic	N/mm² N/mm²	110 45
Operating temperature	Min Max	0° 0°	- 60 130
Dry			
Maximum sliding speed, U		m/s	1,5
Maximum pU factor		N/mm <sup>2</sup> x m/s	1,4
Coefficient of friction f			0,15 - 0,3
Grease Lubricated			
Maximum sliding speed, U		m/s	2,5
Maximum pU factor		N/mm <sup>2</sup> x m/s	2,8
Coefficient of friction f			0,05 - 0,1
Oil Lubricated			
Maximum sliding speed, U		m/s	10,0*
Maximum pU factor		N/mm <sup>2</sup> x m/s	10,0*
Coefficient of friction f			0,03 - 0,08
Recommendations			
Shaft surface roughness, Ra		μm	$\leq 0,4$
Shaft surface hardness	Normal For longer service life	HB	> 200 > 350

# **Solid Polymer Materials**

# **EP® Bearing Material**



#### STRUCTURE

**Thermoplastic Bearing Compound** 

## CHARACTERISTICS

- Good bearing performance in dry working conditions
- Good bearing performance in lubricated or marginally lubricated applications
- · Corrosion resistant in humid/saline environments
- Very good price performance ratio
- · Very good weight performance ratio
- Within injection moulding tool feasibility unlimited dimensions and design features
- · Compliant to EVL, WEEE and RoHS specifications

# AVAILABILITY

#### Bearing forms available in standard dimensions

- Plain cylindrical bushes
- · Plain flanged bushes

**Bearing forms made to order:** Standard forms in special dimensions, thrust washers, half-bearings, sliding plates, customized bearing designs

# **APPLICATIONS**

**General:** Generally applicable within the limits of the material properties

**Industrial:** Medical equipment, awnings and blinds, scientific equipment, gaming equipment, office equipment, etc.

#### Microsection



<b>Operating Performance</b>	
Dry	Good
Oil lubricated	Good
Grease lubricated	Good
Water lubricated	Fair
Process fluid lubricated	Good after resistance testing

# For Superior Performance

Water lubricated

EP22

#### EP® Technical Data

Bearing Properties		Units	Value
General			
Maximum load, p	Static Dynamic	N/mm² N/mm²	80 40
Operating temperature	Min Max	0° 0°	- 40 140
Coefficient of linear thermal expansion		10 <sup>-6</sup> /K	22
Dry			
Maximum sliding speed, U		m/s	1,0
Maximum pU factor	for $A_H/A_C = 5$ for $A_H/A_C = 10$ for $A_H/A_C = 20$	N/mm² x m/s N/mm² x m/s N/mm² x m/s	0,06 0,24 1,00
Coefficient of friction f			0,15 - 0,3
Recommendations			
Shaft surface roughness, Ra		μm	0,2 - 0,8
Surface hardness		HV	> 200



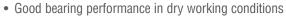
# **EP®12 Bearing Material**



## STRUCTURE

**Thermoplastic Bearing Compound** 

# **CHARACTERISTICS**



- Good bearing performance in lubricated or marginally lubricated applications
- · Corrosion resistant in humid/saline environments
- Very good price performance ratio
- · Very good weight performance ratio
- Within injection moulding tool feasibility unlimited dimensions and design features
- · Compliant to EVL, WEEE and RoHS specifications

# AVAILABILITY

**Bearing forms made to order:** Cylindrical bushes, flanged bearings, thrust washers, sliding plates, half-bearings, customized bearing designs

## **APPLICATIONS**

**General:** Generally applicable within the limits of the material properties

**Industrial:** Domestic appliances, furniture, office equipment, sports equipment and many more

#### Microsection



Operating Performance	
Dry	Very Good
Oil lubricated	Good
Grease lubricated	Good
Water lubricated	Fair
Process fluid lubricated	Good after resistance testing

# For Superior Performance Water lubricated

EP22

# EP®12 Technical Data

Bearing Properties		Units	Value
General			
Maximum load, p	Static	N/mm <sup>2</sup>	65
Operating temperature	Min Max	°C ℃	- 40 125
Coefficient of linear thermal expansion		10 <sup>-6</sup> /K	120
Dry			
Maximum sliding speed, U		m/s	1,0
Maximum pU factor	$\begin{array}{l} \mbox{for } A_{\rm H}/A_{\rm C} = ~5 \\ \mbox{for } A_{\rm H}/A_{\rm C} = 10 \\ \mbox{for } A_{\rm H}/A_{\rm C} = 20 \end{array}$	N/mm² x m/s N/mm² x m/s N/mm² x m/s	0,04 0,09 0,18
Coefficient of friction f			0,18 - 0,3
Recommendations			
Shaft surface roughness, Ra		μm	0,1 - 0,5
Surface hardness		HV	> 200



# **EP®22 Bearing Material**



# STRUCTURE

**Thermoplastic Bearing Compound** 

# CHARACTERISTICS

- Good bearing performance in dry working conditions
- Very good bearing performance in lubricated or marginally lubricated applications
- Corrosion resistant in humid/saline environments
- Very good price performance ratio
- Very good weight performance ratio
- Within injection moulding tool feasibility unlimited dimensions and design features
- Compliant to EVL, WEEE and RoHS specifications

# AVAILABILITY

#### Bearing forms available in standard dimensions

- Plain cylindrical bushes
- · Plain flanged bushes

**Bearing forms made to order:** Standard forms in special dimensions, thrust washers, half-bearings, sliding plates, customized bearing designs

# **APPLICATIONS**

**General:** Generally applicable within the limits of the material properties

**Industrial:** Domestic appliances, chemical equipment, office equipment, sports equipment and many more

#### Microsection



Operating Performance	
Dry	Very Good
Oil lubricated	Good
Grease lubricated	Good
Water lubricated	Very Good
Process fluid lubricated	Good after resistance testing

# EP®22 Technical Data

			1
Bearing Properties		Units	Value
General			
Maximum load, p	Static	N/mm <sup>2</sup>	50
Operating temperature	Min Max	0° 0°	- 50 170
Coefficient of linear thermal expansion		10 <sup>-6</sup> /K	90
Dry			
Maximum sliding speed, U		m/s	1,0
Maximum pU factor	for $A_H/A_C = 5$ for $A_H/A_C = 10$ for $A_H/A_C = 20$	N/mm² x m/s N/mm² x m/s N/mm² x m/s	0,05 0,10 0,20
Coefficient of friction f			0,22 - 0,37
Recommendations			
Shaft surface roughness, Ra		μm	0,1 - 0,5
Surface hardness		HV	> 200



# **EP®43 Bearing Material**



## STRUCTURE

#### **Thermoplastic Bearing Compound**

# **CHARACTERISTICS**

- Good bearing performance in dry working conditions
- Good bearing performance in lubricated or marginally lubricated applications
- · Corrosion resistant in humid/saline environments
- Very good price performance ratio for high temperature applications
- Very good weight performance ratio
- Within injection moulding tool feasibility unlimited dimensions and design features
- · Compliant to EVL, WEEE and RoHS specifications

# AVAILABILITY

#### Bearing forms available in standard dimensions

- Plain cylindrical bushes
- Plain flanged bushes

**Bearing forms made to order:** Standard forms in special dimensions, thrust washers, half-bearings, sliding plates, customized bearing designs

# **APPLICATIONS**

**General:** Generally applicable within the limits of the material properties

**Industrial:** Domestic appliances, materials handling equipment, apparatus engineering, slot machines and cash boxes and many more



Operating Performance	
Dry	Very Good
Oil lubricated	Good
Grease lubricated	Good
Water lubricated	Very Good
Process fluid lubricated	Good after resistance testing

# EP®43 Technical Data

Bearing Properties		Units	Value
General			
Maximum load, p	Static	N/mm <sup>2</sup>	83
Operating temperature	Min Max	0° 0°	- 40 240
Coefficient of linear thermal expansion		10 <sup>-6</sup> /K	45
Dry			
Maximum sliding speed, U		m/s	1,0
Maximum pU factor	for $A_H/A_C = 5$ for $A_H/A_C = 10$ for $A_H/A_C = 20$	N/mm² x m/s N/mm² x m/s N/mm² x m/s	0,22 0,90 3,59
Coefficient of friction f			0,11 - 0,2
Recommendations			
Shaft surface roughness, Ra		μm	0,2 - 0,8
Surface hardness		HV	> 200

# **EP®44 Bearing Material**



## STRUCTURE

**Thermoplastic Bearing Compound** 

# CHARACTERISTICS

- Good bearing performance in dry working conditions
- Good bearing performance in lubricated or marginally lubricated applications
- · Corrosion resistant in humid/saline environments
- Very good price performance ratio for high temperature applications
- Very good weight performance ratio
- Within injection moulding tool feasibility unlimited dimensions and design features
- · Compliant to EVL, WEEE and RoHS specifications

# AVAILABILITY

**Bearing forms made to order:** Cylindrical bushes, thrust washers, sliding plates, half-bearings, special shapes obtained by stamping, bearings with locating notches, lubricant holes and machined grooves, customized bearing designs

# **APPLICATIONS**

**General:** Generally applicable within the limits of the material properties

**Industrial:** Domestic appliances, valve technology, electronics assembly, apparatus engineering and many more

#### Microsection



<b>Operating Performance</b>	
Dry	Good
Oil lubricated	Very Good
Grease lubricated	Very Good
Water lubricated	Very Good
Process fluid lubricated	Good after resistance testing

## EP®44 Technical Data

RoHS

Bearing Properties		Units	Value
General			
Maximum load, p	Static	N/mm <sup>2</sup>	95
Operating temperature	Min Max	0° 0°	- 40 240
Coefficient of linear thermal expansion		10 <sup>-6</sup> /K	27
Dry			
Maximum sliding speed, U		m/s	1,0
Maximum pU factor	$\begin{array}{l} \mbox{for } A_{H}/A_{C} = \ 5 \\ \mbox{for } A_{H}/A_{C} = \ 10 \\ \mbox{for } A_{H}/A_{C} = \ 20 \end{array}$	N/mm² x m/s N/mm² x m/s N/mm² x m/s	0,11 0,42 1,69
Coefficient of friction f			0,16 - 0,26
Recommendations			
Shaft surface roughness, Ra		μm	0,2 - 0,8
Surface hardness		HV	> 450



# **EP®63 Bearing Material**



## STRUCTURE

**Thermoplastic Bearing Compound** 

# CHARACTERISTICS

- Good bearing performance in dry working conditions
- Good bearing performance in lubricated or marginally lubricated applications
- · Corrosion resistant in humid/saline environments
- Suitable for very high temperature applications
- Very good weight performance ratio
- Within injection moulding tool feasibility unlimited dimensions and design features
- · Compliant to EVL, WEEE and RoHS specifications

PEEK + Solid Lubricant + Fillers

# AVAILABILITY

#### Bearing forms available in standard dimensions

- Plain cylindrical bushes
- Plain flanged bushes

**Bearing forms made to order:** Standard forms in special dimensions, thrust washers, half-bearings, sliding plates, customized bearing designs

# **APPLICATIONS**

**General:** Generally applicable within the limits of the material properties

**Industrial:** Domestic appliances, valve technology, electronics assembly, agricultural machinery and many more

#### Microsection



Operating Performance	
Dry	Good
Oil lubricated	Good
Grease lubricated	Good
Water lubricated	Fair
Process fluid lubricated	Good after resistance testing

# For Superior Performance Water lubricated EP64

# EP®63 Technical Data

Bearing Properties		Units	Value
General			
Maximum load, p	Static	N/mm <sup>2</sup>	90
Operating temperature	Min Max	3° 3°	- 100 290
Coefficient of linear thermal expansion		10 <sup>-6</sup> /K	50
Dry			
Maximum sliding speed, U		m/s	1,0
Maximum pU factor	$ \begin{array}{l} \mbox{for } A_{H}/A_{C} = 5 \\ \mbox{for } A_{H}/A_{C} = 10 \\ \mbox{for } A_{H}/A_{C} = 20 \end{array} $	N/mm² x m/s N/mm² x m/s N/mm² x m/s	0,16 0,66 2,63
Coefficient of friction f			0,12 - 0,21
Recommendations			
Shaft surface roughness, Ra		μm	0,1 - 0,5
Surface hardness		HV	> 200



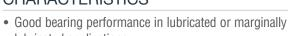
# **EP®64 Bearing Material**



# STRUCTURE

**Thermoplastic Bearing Compound** 

# CHARACTERISTICS



- lubricated applications
- Excellent flow erosion and cavitation resistance
- Corrosion resistant in humid/saline environments
- Suitable for very high temperature applications
- Very good weight performance ratio
- Within injection moulding tool feasibility unlimited dimensions and design features
- Compliant to EVL, WEEE and RoHS specifications

# AVAILABILITY

**Bearing forms made to order:** Cylindrical bushes, flanged bearings, thrust washers, sliding plates, half-bearings, customized bearing designs

# **APPLICATIONS**

**General:** Generally applicable within the limits of the material properties

**Industrial:** Domestic appliances, transportation equipment, apparatus engineering, conveyor equipment and many more

#### Microsection



<b>Operating Performance</b>	
Dry	Good
Oil lubricated	Very Good
Grease lubricated	Very Good
Water lubricated	Good
Process fluid lubricated	Good after resistance testing

# EP®64 Technical Data

RoHS

Bearing Properties		Units	Value
General			
Maximum load, p	Static	N/mm <sup>2</sup>	125
Operating temperature	Min Max	0° 0°	- 100 290
Coefficient of linear thermal expansion		10 <sup>-6</sup> /K	14
Dry			
Maximum sliding speed, U		m/s	1,0
Maximum pU factor	for $A_H/A_C = 5$ for $A_H/A_C = 10$ for $A_H/A_C = 20$	N/mm² x m/s N/mm² x m/s N/mm² x m/s	0,09 0,35 1,40
Coefficient of friction f			0,3 - 0,5
Recommendations			
Shaft surface roughness, Ra		μm	0,1 - 0,5
Surface hardness		HV	> 450



# **EP®73 Bearing Material**



## STRUCTURE

**Thermoplastic Bearing Compound** 

# CHARACTERISTICS

- Good bearing performance in dry working conditions
- Good bearing performance in lubricated or marginally lubricated applications
- · Corrosion resistant in humid/saline environments
- · Very good dimensional stability
- Very good weight performance ratio
- Within injection moulding tool feasibility unlimited dimensions and design features
- · Compliant to EVL, WEEE and RoHS specifications

## AVAILABILITY

**Bearing forms made to order:** Cylindrical bushes, flanged bearings, thrust washers, sliding plates, half-bearings, customized bearing designs

## **APPLICATIONS**

**General:** Generally applicable within the limits of the material properties

**Automotive:** Automatic gears, pumps, sealing in turbo compressors, piston rings, valve seats, sealings

**Industrial:** Continuous furnaces, drying furnaces for coating, textile machines and many more

**Other: Aerospace:** Weight saving by replacement of aluminum or metal alloys, while providing superior stability and viscosity. Applicable in extreme high and low temperatures e.g. turbojet engine compressor blade

#### Microsection



Operating Performance	
Dry	Good
Oil lubricated	Good
Grease lubricated	Good
Water lubricated	Fair
Process fluid lubricated	Good after resistance testing

# For Superior Performance Water lubricated EP64

# EP®73 Technical Data

Bearing Properties		Units	Value
General			
Maximum load, p	Static	N/mm <sup>2</sup>	105
Operating temperature	Min Max	3° 3°	- 200 260
Coefficient of linear thermal expansion		10 <sup>-6</sup> /K	25
Dry			
Maximum sliding speed, U		m/s	2,5
Maximum pU factor	$ \begin{array}{l} \mbox{for } A_{H}/A_{C} = \ 5 \\ \mbox{for } A_{H}/A_{C} = \ 10 \\ \mbox{for } A_{H}/A_{C} = \ 20 \end{array} $	N/mm² x m/s N/mm² x m/s N/mm² x m/s	0,10 0,39 1,57
Coefficient of friction f			0,19 - 0,31
Lubricated			
Maximum sliding speed, U		m/s	5,0
Recommendations			
Shaft surface roughness, Ra		μm	0,2 - 0,8
Surface hardness		HV	> 200

# **EP®79 Bearing Material**



# STRUCTURE

**Thermoplastic Bearing Compound** 

# CHARACTERISTICS

- Excellent flow erosion and cavitation resistance
- Excellent performance in fully lubricated applications
- Corrosion resistant in humid/saline environments
- Excellent dimensional stability
- Very good weight performance ratio
- Within injection moulding tool feasibility unlimited dimensions and design features
- Compliant to EVL, WEEE and RoHS specifications

# AVAILABILITY

**Bearing forms made to order:** Cylindrical bushes, flanged bearings, thrust washers, sliding plates, half-bearings, customized bearing designs

# **APPLICATIONS**

**General:** Generally applicable within the limits of the material properties

#### Automotive: Automatic gears

**Industrial:** Domestic appliances, control valves, fittings, textile machines and many more

#### Microsection



<b>Operating Performance</b>	
Dry	Not recommended
Oil lubricated	Very Good
Grease lubricated	Very Good
Water lubricated	Fair
Process fluid lubricated	Good after resistance testing

# For Superior PerformanceDryEP73Water lubricatedEP64

# EP®79 Technical Data

RoHS

Bearing Properties		Units	Value
General			
Maximum load, p	Static	N/mm <sup>2</sup>	130
Operating temperature	Min Max	°C ℃	- 200 260
Coefficient of linear thermal expansion		10 <sup>-6</sup> /K	9
Lubricated			
Maximum sliding speed, U		m/s	10,0
Maximum pU factor		N/mm <sup>2</sup> x m/s	10,0
Coefficient of friction f			0,005 - 0,1
Recommendations			
Shaft surface roughness, Ra		μm	0,2 - 0,8
Surface hardness		HV	> 500

# KA<sup>™</sup>Glacetal Bearing Material



# STRUCTURE

**Thermoplastic Bearing Compound** 

# CHARACTERISTICS

- Good bearing performance in light duty working conditions
- Good performance in lubricated or marginally lubricated applications
- · Corrosion resistant in humid/saline environments
- Very good price performance ratio
- · Very good weight performance ratio

# AVAILABILITY

Bearing forms available in standard dimensions

· Plain thrust washers

Non standard parts made to order

# **APPLICATIONS**

**Industrial:** Thrust washers are used as axial bearings in conjunction with all cylindrical bushes according to ISO 3547 to prevent metal-to-metal contact and fretting damage

#### Microsection



Operating Performance	
Dry	Fair
Oil lubricated	Good
Grease lubricated	Good
Water lubricated	Fair
Process fluid lubricated	Fair

For Superior Performance	
Dry	EP22
Water lubricated	EP22
Process fluid lubricated	EP22

# KA<sup>™</sup> Glacetal Technical Data

RoHS

Bearing Properties		Units	Value
General			
Maximum load, p	Static Dynamic	N/mm² N/mm²	20 10
Operating temperature	Min Max	°C ℃	- 40 80
Greased			
Maximum sliding speed, U		m/s	1,5
Maximum pU factor		N/mm <sup>2</sup> x m/s	0,35
Coefficient of friction f			0,08 - 0,12
Recommendations			
Shaft surface roughness, Ra		μm	$\leq$ 0,4
Shaft surface hardness	Normal For longer service life	HB	> 200 > 350



# Multilube<sup>™</sup> Bearing Material



# STRUCTURE

**Thermoplastic Bearing Compound** 

# CHARACTERISTICS

- Good bearing performance in dry working conditions
- Good performance in lubricated or marginally lubricated applications
- · Corrosion resistant in humid/saline environments
- Good price performance ratio
- Very good weight performance ratio
- Within injection moulding tool feasibility unlimited dimensions and design features

# AVAILABILITY

**Bearing forms made to order:** Cylindrical bushings, flanged bearings, thrust washers, sliding plates, half-bearings, customized bearing designs

# **APPLICATIONS**

Industrial: Linkages, seat suspensions

#### Microsection



Operating Performance	
Dry	Good
Oil lubricated	Good
Grease lubricated	Good
Water lubricated	Fair
Process fluid lubricated	Fair

For Superior Performance	
Water lubricated	EP22
Process fluid lubricated	EP22

## Multilube<sup>™</sup> Technical Data

Bearing Properties		Units	Value
General			
Maximum load, p	Static Dynamic	N/mm² N/mm²	60 30
Operating temperature	Min Max Momentary	0° 0° 0°	- 40 80 120
Coefficient of linear thermal expansion		10 <sup>-6</sup> /K	101
Dry			
Maximum sliding speed, U		m/s	1,5
Maximum pU factor		N/mm <sup>2</sup> x m/s	0,6
Coefficient of friction f			0,1 - 0,2
Recommendations			
Shaft surface roughness, Ra		μm	0,2 - 0,8
Shaft surface hardness	Normal For longer service life	HB	> 200 > 350

# **GAR-MAX®** Bearing Material



# STRUCTURE

**Filament Wound Composite Material** 

# CHARACTERISTICS



# High load capacity

- Excellent shock and misalignment resistance
- Excellent contamination resistance
- · Very good friction and wear properties
- Good chemical resistance

# AVAILABILITY

#### Bearing forms available in standard dimensions


• Plain cylindrical bushes

**Non-standard parts made to order:** Cylindrical bushes with non-standard lengths and wall thickness, customized bushing designs

## **APPLICATIONS**

**Industrial:** Steering linkages, hydraulic cylinder pivots, king pin bearings, boom lifts, scissor lifts, cranes, hoists, lift gates, backhoes, trenchers, skid steer loaders, front end loaders, etc.

#### Microsection



Operating Performance	
Dry	Very Good
Oil lubricated	Fair
Grease lubricated	Fair
Water lubricated	Fair
Process fluid lubricated	Poor

For Superior Performance	
Oil lubricated	GAR-FIL
Grease lubricated	DX / DX10
Water lubricated	HPF / HPM
Process fluid lubricated	GAR-FIL

## GAR-MAX® Technical Data

Bearing Properties		Units	Value
General			
Maximum load, p	Static Dynamic	N/mm² N/mm²	210 140
Operating temperature	Min Max	0° 0°	- 195 160
Dry			
Maximum sliding speed, U		m/s	0,13
Maximum pU factor		N/mm <sup>2</sup> x m/s	1,05
Coefficient of friction f			0,05 - 0,3*
Recommendations			
Shaft surface roughness, Ra		μm	0,15 - 0,4
Shaft surface hardness	Normal For longer service life	HB	> 350 > 480

# GAR-FIL<sup>™</sup> Bearing Material



# STRUCTURE

Filament Wound Composite Material with Proprietary filled PTFE Tape Liner

# CHARACTERISTICS

- · High load capacity
- Good chemical resistance
- Machinable bearing surface
- High rotational speed capacity
- · Very good friction and wear properties
- Excellent contamination resistance

# AVAILABILITY

#### Bearing forms available in standard dimensions


· Plain cylindrical bushes

**Non-standard parts made to order:** Cylindrical bushes with non-standard dimensions, customized bearing designs

# **APPLICATIONS**

Industrial: Valves, scissor lifts, pulleys, toggle linkages, etc.

#### Microsection



Operating Performance	
Dry	Very Good
Oil lubricated	Very Good
Grease lubricated	Fair
Water lubricated	Fair
Process fluid lubricated	Very Good

For Superior Performance	
Grease lubricated	DX / DX10
Water lubricated	HPF / HPM

# GAR-FIL<sup>™</sup> Technical Data

Bearing Properties		Units	Value
General			
Maximum load, p	Static Dynamic	N/mm <sup>2</sup> N/mm <sup>2</sup>	140 140
Operating temperature	Min Max	°C ℃	- 195 205
Dry			
Maximum sliding speed, U		m/s	2,5
Maximum pU factor		N/mm <sup>2</sup> x m/s	1,23
Coefficient of friction f			0,02 - 0,12*
Recommendations			
Shaft surface roughness, Ra		μm	$\leq$ 0,4
Shaft surface hardness		HB	> 200

# HSG<sup>™</sup> Bearing Material



# STRUCTURE

**Filament Wound Composite Material** 

# CHARACTERISTICS

- High load capacity (twice as much as standard GAR-MAX<sup>®</sup> bearings)
- · Excellent shock and misalignment resistance
- Excellent contamination resistance
- · Very good friction and wear properties
- Good chemical resistance

# AVAILABILITY

#### Bearing forms available in standard dimensions

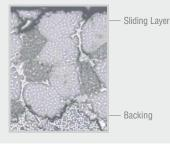
• Plain cylindrical bushes

**Non-standard parts made to order:** Cylindrical bushes with non-standard lengths and wall thickness, flanged bearings, hexagonal and square bores, liner on outer diameter, customized bearing designs

# **APPLICATIONS**

**Industrial:** Steering linkages, hydraulic cylinder pivots, king pin bearings, boom lifts, scissor lifts, cranes, hoists, lift gates, backhoes, trenchers, skid steer loaders, front end loaders, etc.

#### Microsection



Operating Performance	
Dry	Very Good
Oil lubricated	Fair
Grease lubricated	Fair
Water lubricated	Fair
Process fluid lubricated	Fair

For Superior Performance	
Oil lubricated	GAR-FIL
Grease lubricated	DX / DX10
Water lubricated	HPF / HPM
Process fluid lubricated	GAR-FIL

# HSG<sup>™</sup> Technical Data

RoHS

Tea Teermear Data			
Bearing Properties		Units	Value
General			
Maximum load, p	Static Dynamic	N/mm² N/mm²	415 140
Operating temperature	Min Max	0° O°	- 195 160
Dry			
Maximum sliding speed, U		m/s	0,13
Maximum pU factor		N/mm <sup>2</sup> x m/s	1,05
Coefficient of friction f			0,05 - 0,3*
Recommendations			
Shaft surface roughness, Ra		μm	0,15 - 0,4
Shaft surface hardness	Normal For longer service life	HB	> 350 > 480

# und Materials

### MLG<sup>™</sup> Bearing Material



#### STRUCTURE

**Filament Wound Composite Material** 

#### CHARACTERISTICS

- Value engineered filament wound bearing for lighter duty applications
- High load capacity
- Good misaligment resistance
- Excellent shock resistance
- Good friction and wear properties
- · Good chemical resistance




#### AVAILABILITY

**Bearing forms made to order:** Cylindrical bushes, customized bearing design

#### **APPLICATIONS**

**Industrial:** Construction and earth moving equipment, conveyors, cranes, hoists, hydraulic cylinder pivots, etc.



Operating Performance	
Dry	Very Good
Oil lubricated	Good
Grease lubricated	Poor
Water lubricated	Fair
Process fluid lubricated	Fair


For Superior Performance	
Grease lubricated	DX / DX10
Water lubricated	HPF / HPM
Process fluid lubricated	GAR-FIL

#### MLG<sup>™</sup> Technical Data

Bearing Properties		Units	Value
General			
Maximum load, p	Static Dynamic	N/mm <sup>2</sup> N/mm <sup>2</sup>	210 140
Operating temperature	Min Max	°C ℃	- 195 160
Dry			
Maximum sliding speed, U		m/s	0,13
Maximum pU factor		N/mm <sup>2</sup> x m/s	1,05
Coefficient of friction f			0,05 - 0,3*
Recommendations			
Shaft surface roughness, Ra		μm	0,15 - 0,4
Shaft surface hardness		HB	> 350



### HPMB<sup>®</sup> Bearing Material NEW



#### STRUCTURE

Fiber and Epoxy Resin Composite Material

#### **CHARACTERISTICS**



**AVAILABILITY** 

**APPLICATIONS** 

bushings (subject to design review)


servomotors, links, water gates, valves

Bearing forms made to order: Finished cylindrical bushings, pre-machined cylindrical bushings, flanged cylindrical

Industrial: Railroad stabilization system, railroad brake

linkages, injection molding machines – guide bushings, hydraulic cylinder pivots, water turbines - wicket gates,

- Machinable inner and outer diameters for superior application precision, circularity and cylindricity tolerances
- · Pre-machined high precision HPMB bearings available for immediate installation
- High precision through easy single point machining of the bearing liner, on-site prior to installation
- · Superior precision achieved with post-installation (inner diameter tolerance IT7 attainable) single point machining of the bearing liner
- · High load capacity
- · Excellent shock and edge loading capacity
- Low friction with negligible stick-slip
- · Low wear rate for extended bearing life
- Excellent corrosion resistance
- · Dimensionally stable very low water absorption, low swelling
- · Environmentally friendly grease-free operation



<b>Operating Performance</b>	
Dry	Very Good
Oil lubricated	Fair
Grease lubricated	Not recommended
Water lubricated	Very Good
Process fluid lubricated	To be tested by final user

For Superior Performance	
Oil lubricated	GAR-FIL / HPF
Grease lubricated	DX / DX10
Process fluid lubricated	GAR-FIL / HPF

#### HPMB<sup>®</sup> Technical Data

Bearing Properties		Units	Value
General			
Maximum load, p	Static Dynamic	N/mm² N/mm²	210 140
Operating temperature	Min Max	°C ℃	- 196 163
Coefficient of linear thermal expansion		10 <sup>-6</sup> /K	12,6
Dry			
Maximum sliding speed, U		m/s	0,13
Maximum pU factor		N/mm <sup>2</sup> x m/s	1,23
Coefficient of friction f			0,03 - 0,12*
Recommendations			
Shaft surface roughness, Ra		μm	0,2 - 0,8
Shaft surface hardness	Normal For longer service life	HB	> 180 > 480

### HPM<sup>™</sup> Bearing Material



#### STRUCTURE

**Filament Wound Composite Material** 

#### **CHARACTERISTICS**

- Designed for hydropower applications
- · High load capacity
- Excellent shock and edge loading capacity
- · Low friction, superior wear rate and bearing life
- Excellent corrosion resistance
- · Dimensionally stable very low water absorption, low swelling
- Environmentally friendly

#### AVAILABILITY

#### Bearing forms available in standard dimensions


• Plain cylindrical bushes

**Non-standard parts made to order:** Cylindrical bushes with non-standard dimensions, customized bearing designs

#### APPLICATIONS

**Industrial:** Servo-motor bearings, operating ring sliding segments, linkage bearings, wicket gate bearings, guide vane bearings, intake gate sliding segments, intake gate roller bearings, spillway gate bearings, trash rate bearings, fish screen bearings, trunnion bearings, blade bearings, injector bearings, deflector bearings, ball and butterfly trunnion bearings, etc.

#### Microsection



Operating Performance	
Dry	Very Good
Oil lubricated	Fair
Grease lubricated	Poor
Water lubricated	Very Good
Process fluid lubricated	Poor

## For Superior PerformanceOil lubricatedGAR-FIL / HPFGrease lubricatedDX / DX10Process fluid lubricatedGAR-FIL / HPF


#### HPM<sup>™</sup> Technical Data

RoHS

Bearing Properties		Units	Value
General			
Maximum load, p	Static Dynamic	N/mm² N/mm²	210 140
Operating temperature	Min Max	0° 0°	- 195 160
Dry			
Maximum sliding speed, U		m/s	0,13
Maximum pU factor		N/mm <sup>2</sup> x m/s	1,23
Coefficient of friction f			0,03 - 0,12*
Recommendations			
Shaft surface roughness, Ra		μm	0,2 - 0,8
Shaft surface hardness	Normal For longer service life	HB	> 180 > 480



### HPF<sup>™</sup> Bearing Material



#### STRUCTURE

Proprietary Filled PTFE Tape Liner with Fiberglass Backing

#### CHARACTERISTICS

- · Designed for hydropower applications
- Machinable bearing surface
- · High load capacity
- Excellent shock and edge loading capacity
- · Low friction, superior wear rate and bearing life
- Excellent corrosion resistance
- Dimensionally stable very low water absorption, low swelling
- Environmentally friendly

#### AVAILABILITY

#### Bearing forms available in standard dimensions


- Plain cylindrical bushes
- Sliding plates

**Non-standard parts made to order:** Cylindrical bushes with non-standard dimensions, customized bearing designs

#### **APPLICATIONS**

**Industrial:** Servo-motor bearings, operating ring sliding segments, linkage bearings, wicket gate bearings, guide vane bearings, intake gate sliding segments, intake gate roller bearings, spillway gate bearings, trash rate bearings, fish screen bearings, trunnion bearings, blade bearings, injector bearings, deflector bearings, ball and butterfly trunnion bearings, etc.

#### Microsection



Operating Performance	
Dry	Very Good
Oil lubricated	Very Good
Grease lubricated	Poor
Water lubricated	Very Good
Process fluid lubricated	Good

DX / DX10

#### HPF<sup>™</sup> Technical Data

RoHS

Bearing Properties		Units	Value
General			
Maximum load, p	Static Dynamic	N/mm² N/mm²	140 140
Operating temperature	Min Max	0° 0°	- 195 140
Dry			
Maximum sliding speed, U		m/s	2,5
Maximum pU factor		N/mm <sup>2</sup> x m/s	1,23
Coefficient of friction f			0,02 - 0,1*
Greased Lubrication			
Coefficient of friction f			0,02 - 0,08*
Recommendations			
Shaft surface roughness, Ra		μm	0,2 - 0,8
Shaft surface hardness	Normal For longer service life	HB	> 180 > 480

\* Depending on operating conditions

For Superior Performance

Grease lubricated

### **MEGALIFE XT Bearing Material**



#### STRUCTURE

Double-Sided Proprietary Filled PTFE Tape Liner on Fiberglass Core

#### CHARACTERISTICS

- Excellent shock resistance
- · High load capacity
- Excellent misalignment resistance
- Excellent contamination resistance
- · Good surface speed capability
- · Very good friction and wear properties
- Good chemical resistance

#### AVAILABILITY

#### Bearing forms available in standard dimensions

· Plain thrust washers

Bearing forms made to order: Thrust washers with nonstandard dimensions, customized bearing designs

#### **APPLICATIONS**

**Industrial:** Pulley spacers, gear spacers, aerial lifts, fork lift masts, king pins, steering links, lift gates, cranes, backhoes, valve actuator linkages, etc.

Microsection		
S. 1.2	Aller A	

— Sliding layer — Backing

Operating Performance	
Dry	Very Good
Oil lubricated	Fair
Grease lubricated	Poor
Water lubricated	Very Good
Process fluid lubricated	Fair

For Superior Performance	
Oil lubricated	HPF
Grease lubricated	DX
Process fluid lubricated	HPF

#### MEGALIFE XT Technical Data

RoHS

Bearing Properties		Units	Value
General			
Maximum load, p	Static Dynamic	N/mm² N/mm²	140 140
Operating temperature	Min Max	°C ℃	- 195 175
Dry			
Maximum sliding speed, U		m/s	0,5
Maximum pU factor		N/mm <sup>2</sup> x m/s	1,23
Coefficient of friction f			0,02 - 0,12*
Recommendations			
Shaft surface roughness, Ra		μm	≤ 0,4
Shaft surface hardness		HB	> 200

### Multifil<sup>™</sup> Bearing Material



#### STRUCTURE

**Proprietary Filled PTFE Tape** 

#### CHARACTERISTICS



- Superior sliding bearing material which can be easily bonded to any clean, rigid substrate
- Reduces vibration

#### AVAILABILITY

Bearing forms available in standard dimensions

• Sliding plates

Tape with 0.38 to 3.2 mm thickness and 305 mm width

#### **APPLICATIONS**

Industrial: Machine tool ways, gibs and other sliding applications

#### Microsection



Operating Performance	
Dry	Very Good
Oil lubricated	Very Good
Grease lubricated	Very Good
Water lubricated	Good
Process fluid lubricated	Good

#### Multifil<sup>™</sup> Technical Data

Bearing Properties		Units	Value
General			
Maximum load, p	Static Dynamic	N/mm² N/mm²	70 35
Operating temperature	Min Max	0° O°	- 200 280
Dry			
Maximum sliding speed, U		m/s	2,5
Maximum pU factor		N/mm <sup>2</sup> x m/s	0,32
Coefficient of friction f			0,07
Greased / Oil Lubrication			
Maximum pU factor		N/mm <sup>2</sup> x m/s	1,25
Coefficient of friction f			0,05
Recommendations			
Shaft surface roughness, Ra		μm	0,2 - 0,4
Shaft surface hardness		HB	> 200

### SBC<sup>™</sup> with GAR-MAX<sup>®</sup> Bearing Material

RoHS



#### STRUCTURE

Sealed Filament Wound Composite Material

#### CHARACTERISTICS

- Self-lubricating
- · High static load capacity
- · Excellent resistance to shock loading and misalignment
- Very good friction and wear properties
- Good chemical resistance
- · Sealed to exclude contaminates to offer extended service life
- Environmentally friendly and eliminates need for automated grease system and grease


#### AVAILABILITY

**Bearing forms made to order:** GGB SBC<sup>™</sup> with GAR-MAX<sup>®</sup> sealed assemblies with or without steel outer shell, customized bearing designs

#### **APPLICATIONS**

**Industrial:** Steering linkages, hydraulic cylinder pivots, king pin bearings, boom lifts, scissor lifts, cranes, hoists, lift gates, backhoes, trenchers, skid steer loaders, front end loaders, etc.

#### Microsection



Operating Performance	
Dry	Very Good
Oil lubricated	Fair
Grease lubricated	Fair
Water lubricated	Fair
Process fluid lubricated	Fair

#### SBC<sup>™</sup> with GAR-MAX<sup>®</sup> Technical Data

Bearing Properties		Units	Value
General			
Maximum load, p	Static Dynamic	N/mm² N/mm²	210 140
Operating temperature	Continuous Intermittent	0° 0°	93 104
Dry			
Maximum sliding speed, U		m/s	0,13
Maximum pU factor		N/mm <sup>2</sup> x m/s	1,05
Recommendations			
Shaft surface roughness, Ra		μm	0,15 - 0,4
Shaft surface hardness	Normal For longer service life	HB	> 350 > 480

### SBC<sup>™</sup> with HSG<sup>™</sup> Bearing Material

1

RoHS



#### STRUCTURE

Sealed Filament Wound Composite Material

#### CHARACTERISTICS

- · Self-lubricating
- · High static load capacity
- · Excellent resistance to shock loading and misalignment
- Very good friction and wear properties
- Good chemical resistance
- · Sealed to exclude contaminates to offer extended service life
- Environmentally friendly and eliminates need for automated grease system and grease

#### AVAILABILITY

**Bearing forms made to order:** GGB SBC<sup>™</sup> with HSG<sup>™</sup> sealed assemblies with or without steel outer shell, customized bearing designs

#### **APPLICATIONS**

**Industrial:** Steering linkages, hydraulic cylinder pivots, king pin bearings, boom lifts, scissor lifts, cranes, hoists, lift gates, backhoes, trenchers, skid steer loaders, front end loaders, etc.

#### Operating Performance

Dry	Very Good
Oil lubricated	Fair
Grease lubricated	Fair
Water lubricated	Fair
Process fluid lubricated	Fair

#### SBC<sup>™</sup> with HSG<sup>™</sup> Technical Data

Bearing Properties		Units	Value
General			
Maximum load, p	Static Dynamic	N/mm² N/mm²	415 140
Operating temperature	Continuous Intermittent	D° D°	93 104
Dry			
Maximum sliding speed, U		m/s	0,13
Maximum pU factor		N/mm <sup>2</sup> x m/s	1,05
Recommendations			
Shaft surface roughness, Ra		μm	0,15 - 0,4
Shaft surface hardness	Normal For longer service life	HB	> 350 > 480

### SICAL®3 / SICAL®3D Bearing Material

RoHS



#### STRUCTURE

High Strength Aluminum Alloy with Anti-Friction and Wear Resistance Properties

#### CHARACTERISTICS

- Suitable for use with oil lubrication
- · High load capacity
- · Good fatigue and wear resistance
- High mechanical strength
- Good friction
- · Excellent machinability

#### AVAILABILITY

**Bearing forms made to order:** High performance engineered solutions and designs with or without assembled bearings according to customers' requirements

#### **APPLICATIONS**

Industrial & Automotive: Hydraulic external gear pumps and motors

#### Microsection



<b>Operating Performanc</b>	e
Dry	Not recommended
Oil lubricated	Very Good
Grease lubricated	Not recommended
Water lubricated	Fair
Process fluid lubricated	Not recommended

### PICAL<sup>®</sup>2 / PICAL<sup>®</sup>3 Bearing Material



#### STRUCTURE

High Strength Aluminum Alloy with Wear Resistance Properties

#### CHARACTERISTICS

- Suitable for use with oil lubrication
- · High load capacity
- High mechanical strength
- Good friction
- Excellent machinability

#### AVAILABILITY

**Bearing forms made to order:** High performance engineered solutions and designs with or without assembled bearings according to customers' requirements

#### **APPLICATIONS**

Industrial & Automotive: Hydraulic external gear pumps and motors



<b>Operating Performance</b>	9
Dry	Not recommended
Oil lubricated	Very Good
Grease lubricated	Not recommended
Water lubricated	Fair
Process fluid lubricated	Not recommended

Metal & Bimetal

### **GGB-CSM®** Bearing Material



#### STRUCTURE

Monometallic Bearing produced by Metallurgic Powder Process

#### CHARACTERISTICS

- Self-lubricating and maintenance-free with homogeneously distributed solid lubricant (graphite, MoS<sub>2</sub>) in the metallic matrix
- High load capacity and temperature ranges up to 600°C possible depending on the alloy
- Corrosion resistant alloys are available
- Lead-free alloys are available


#### AVAILABILITY

**Bearing forms made to order:** Cylindrical bushes, flanged bushes, thrust washers, sliding plates, half-bearings, axial and radial segment rings, self-aligning spherical bearings, special shapes, customized bearing designs

#### **APPLICATIONS**

**Industrial:** General mechanical engineering, applications with elevated temperatures and corrosion risk, exhaust or smoke flaps, valves, turbines, iron foundry, steel and aluminum industry, furnaces, blower, steel works and civil engineering, turbines (water, steam and gas), pumps and compressors, sewage purification plants, thermal treatment furnaces, hot rolling mills, food and beverage industry, packaging equipment, agriculture and construction machines, handling equipment, tire molds, etc.

#### Microsection



Operating Performance	
Dry	Good
Oil lubricated	Good
Grease lubricated	Good
Water lubricated D	epending on Alloy
Process fluid lubricated	Depending on Fluid or Alloy

#### GGB-CSM® Technical Data

GGD-CSIM <sup>®</sup> Technical Data			
Bearing Properties		Units	Value
General			
Maximum load, p	Static Dynamic	N/mm² N/mm²	100 - 260 55 - 130
Operating temperature	Min Max	°C ℃	- 200 600
Coefficient of linear thermal expansion		10 <sup>-6</sup> /K	13 - 18
Dry			
Maximum sliding speed, U		m/s	0,2 - 0,5
Maximum pU factor		N/mm <sup>2</sup> x m/s	0,8 - 1,5
Coefficient of friction f			0,11 - 0,5
Water Lubricated			
Coefficient of friction f			0,08 - 0,18
Recommendations			
Shaft surface roughness, Ra		μm	0,2 - 0,8
Shaft surface hardness		HB HRC	> 180 > 45

Bearing properties and recommendations depending on GGB-CSM material grade

### **GGB-CBM®** Bearing Material



#### STRUCTURE

Thin Walled Bimetal Bearing produced by Metallurgic Powder Process

#### CHARACTERISTICS

- Self-lubricating and maintenance-free with homogeneously distributed solid lubricant (graphite) in the sliding layer
- High load capacity and suited to temperatures from -150°C up to 280°C
- Different metallic backings are available: stainless steel, carbon steel or bronze
- · Lead-free alloys are available


#### AVAILABILITY

**Bearing forms made to order:** Cylindrical bushes, flanged bushes, thrust washers, axial washers, sliding plates, half shells, axial and radial segment rings, spherical bushings, customized bearing designs

#### **APPLICATIONS**

**Industrial:** General mechanical engineering, applications at high loads, iron foundry, steel and aluminum industry, furnaces, blower, steel works, food and beverage industry, packaging equipment, agriculture and construction machines, handling equipment, tire molds, etc.

#### Microsection



Operating Performance	
Dry	Good
Oil lubricated	Good
Grease lubricated	Good
Water lubricated	Good
Process fluid lubricated	Depending on Fluid

#### GGB-CBM® Technical Data

Bearing Properties		Units	Value
General			
Maximum load, p	Static Dynamic	N/mm² N/mm²	260 - 280 80 - 150
Operating temperature	Min Max	0° 0°	- 150 280
Coefficient of linear thermal expansion		10 <sup>-6</sup> /K	12 - 16
Dry			
Maximum sliding speed, U		m/s	0,3 - 0,5
Maximum pU factor		N/mm <sup>2</sup> x m/s	0,5 - 1,0
Coefficient of friction f			0,10 - 0,2
Water Lubricated			
Coefficient of friction f			0,10 - 0,15
Recommendations			
Shaft surface roughness, Ra		μm	0,2 - 0,8
Shaft surface hardness		HB	> 180 - > 250

Bearing properties and recommendations depending on GGB-CBM material grade

### **GGB-BP25 Bearing Material**



#### STRUCTURE

Bronze Sinter Impregnated with Oil, Similar to SINT A 50, Impregnation Group 1

#### CHARACTERISTICS

- Maintenance-free bearing for general engineering applications
- Optimum performance under relatively light loads and high speeds
- Produced by powder metallurgy process and therefore suitable for complex shapes

#### AVAILABILITY

#### Bearing forms available in standard dimensions

- Plain cylindrical bushes
- Plain flanged bushes

**Bearing forms made to order:** Cylindrical bushes and flanged bushes with non-standard dimensions, spherical bearings, tubes and rod blanks, customized bearing designs

#### APPLICATIONS

Industrial: FHP motor bearings, domestic appliances and hand tools

#### Microsection



Operating Performance		
Dry	Good (PTFE/MoS <sub>2</sub> )	
Oil lubricated	Good	
Grease lubricated	Fair	
Water lubricated	Not recommended	
Process fluid lubricated	Not recommended	

#### GGB-BP25 Technical Data

RoHS

Bearing Properties		Units	Value
General			
Maximum load, p	Static Dynamic	N/mm <sup>2</sup> N/mm <sup>2</sup>	20 10
Operating temperature	Min Max	0° 0°	- 180 / 0* 90 / 300*
Minimum Density		g/cm <sup>3</sup>	6,2
Minimum Apparent Porosity		%	23
Oil Impregnated			
Maximum sliding speed, U		m/s	0,1 - 6,0*
Maximum pU factor		N/mm <sup>2</sup> x m/s	0,1 - 1,8*
Coefficient of friction f			0,05 - 0,25*
Recommendations			
Shaft surface roughness, Ra		μm	≤ 0,3 - 0,6*
Shaft surface hardness		HB	> 240 - > 355*

\* Bearing properties depending on oil or solid lubricants



### **GGB-FP20** Bearing Material



#### STRUCTURE

Steel Alloy Sinter Impregnated with Oil, Similar to SINT A 50, Impregnation Group 1

#### CHARACTERISTICS

- Maintenance-free bearing for general engineering applications
- Optimum performance under relatively light loads and high speeds
- Produced by powder metallurgy process and therefore suitable for complex shapes


#### AVAILABILITY

**Bearing forms made to order:** plain cylindrical bushes, plain flanged bushes, non standard parts

#### APPLICATIONS

Industrial: FHP motor bearings, domestic appliances and hand tools

#### Microsection



Operating Performance		
Dry	Good (PTFE/MoS <sub>2</sub> )	
Oil lubricated	Good (Oil impregnated)	
Grease lubricated	Not recommended	
Water lubricated	Not recommended	
Process fluid lubricated	Not recommended	

#### GGB-FP20 Technical Data

Bearing Properties		Units	Value
General			
Maximum load, p	Static Dynamic	N/mm² N/mm²	45 8,0 - 22,5
Operating temperature	Min Max	°C ℃	- 180 / -5* 90 / 300*
Minimum Density		g/cm <sup>3</sup>	5,6
Minimum Apparent Porosity		%	20
Oil Impregnated			
Maximum sliding speed, U		m/s	0,1 - 4,0*
Maximum pU factor		N/mm <sup>2</sup> x m/s	0,1 - 1,8*
Coefficient of friction f			0,05 - 0,25*
Recommendations			
Shaft surface roughness, Ra		μm	≤ 0,2 - 0,3*
Shaft surface hardness		HB	> 240 - > 355*

\* Bearing properties depending on oil or solid lubricants



### **GGB-SO16 Bearing Material**



#### STRUCTURE

Steel Alloy Sinter Impregnated with Oil

#### CHARACTERISTICS

- Maintenance-free bearing for general engineering applications
- Superior performance compared to GGB-FP20 under high loads and low speeds

20% Cu 0.3 - 0.6% C <2% Other Rest Fe

• Produced by powder metallurgy process and therefore suitable for complex shapes

#### AVAILABILITY

Blanks are made to order

#### **APPLICATIONS**

**Industrial:** FHP motor bearings, domestic appliances and hand tools, heavy duty applications: construction equipment, railway equipment, military equipment

#### Microsection



<b>Operating Performanc</b>	e
Dry	Not Applicable
Oil lubricated	Good (Oil impregnated)
Grease lubricated	Not recommended
Water lubricated	Not recommended
Process fluid lubricated	Not recommended

#### GGB-SO16 Technical Data

Bearing Properties		Units	Value
General			
Maximum load, p	Static Dynamic	N/mm² N/mm²	120 60
Operating temperature	Min Max	°C °C	0 105
Minimum Density		g/cm <sup>3</sup>	6
Minimum Apparent Porosity		%	16
Oil Impregnated			
Maximum sliding speed, U		m/s	0,3
Maximum pU factor		N/mm <sup>2</sup> x m/s	0,9
Coefficient of friction f			0,05 - 0,15*
Recommendations			
Shaft surface roughness, Ra		μm	≤ 0,2*
Shaft surface hardness		HB	> 355

\* Bearing properties depending on oil or solid lubricants

### GGB-SZ™ Bearing Material <mark>№</mark>



#### STRUCTURE

Bimetal Bearing with Steel Backing and Lead Free Bronze Overlay

#### CHARACTERISTICS

- Lead-free bearing composition with indents as reservoir for the grease, also available without indents
- High load capacity, very good resistance to fatigue strength at high temperatures
- · Suited to harsh operating conditions
- Particularly suitable for high specific loads with oscillating motion and low frequency
- · Fine turned shafts suitable

#### AVAILABILITY

**Bearing forms made to order:** Cylindrical bushes and sliding plates with non-standard dimensions, customized bearing designs

#### **APPLICATIONS**

**Industrial:** Agricultural machinery, earth-movers, textile machinery, king pin bushes, oil pump bearings, mechanical handling and lifting equipment, off highway equipment etc.

#### Microsection



Operating Performance	
Dry	Poor
Oil lubricated	Good
Grease lubricated	Very Good
Water lubricated	Poor
Process fluid lubricated	Poor

#### GGB-SZ<sup>™</sup> Technical Data

RoHS

Bearing Properties		Units	Value
General			
Maximum load, p	Static Dynamic	N/mm² N/mm²	300 140
Operating temperature	Min Max greased Max oil lubricated	0° 0° 0°	- 40 150 250
Greased / Oil Lubricated			
Maximum sliding speed, U		m/s	2,5
Maximum pU factor		N/mm <sup>2</sup> x m/s	2,8
Coefficient of friction f	Greased Oil lubricated		0,05 - 0,12 0,04 - 0,12
Recommendations			
Shaft surface roughness, Ra		μm	≤ 0,8
Shaft surface hardness	Normal For longer service life	HB	> 200 > 350

### SY<sup>™</sup> Bearing Material



#### STRUCTURE

Bimetal Bearing with Steel Backing and Leaded Bronze Overlay

#### CHARACTERISTICS

- Particularly suitable for high specific loads with oscillating motion and low frequency
- Applicable in rough operation conditions
- High load capacity, very good resistance to fatigue strength at higher temperatures

#### AVAILABILITY

#### Bearing forms available in standard dimensions

- Cylindrical bushes
- Thrust washers

**Bearing forms made to order:** Cylindrical bushes and thrust washers with non-standard dimensions, sliding plates, customized bearing designs

#### **APPLICATIONS**

**Industrial:** Mechanical handling and lifting equipment, hydraulic cylinders, agricultural equipment, off highway equipment etc.

#### Microsection



Operating Performance	
Dry	Poor
Oil lubricated	Good
Grease lubricated	Very Good
Water lubricated	Poor
Process fluid lubricated	Poor

#### SY<sup>™</sup> Technical Data

Bearing Properties		Units	Value
General			
Maximum load, p	Static Dynamic	N/mm² N/mm²	300 140
Operating temperature	Min Max greased Max oil lubricated	0° 0° 0°	- 40 150 250
Greased / Oil Lubricated			
Maximum sliding speed, U		m/s	2,5
Maximum pU factor		N/mm <sup>2</sup> x m/s	2,8
Coefficient of friction f	Greased Oil lubricated		0,05 - 0,12 0,04 - 0,12
Recommendations			
Shaft surface roughness, Ra		μm	≤ 0,8
Shaft surface hardness	Normal For longer service life	HB	> 200 > 350

### SP<sup>™</sup> Bearing Material



#### STRUCTURE

Bimetal Bearing with Steel Backing and Leaded Bronze Overlay

#### CHARACTERISTICS

- · For lubricated applications with plain sliding layer
- Suitable for oil and grease lubrication

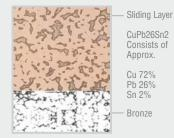
#### AVAILABILITY

**Bearing forms made to order:** Cylindrical bushes, thrust washers, sliding plates, customized bearing designs

#### **APPLICATIONS**

**Industrial:** Mechanical handling and lifting equipment, machine slides, hydraulic cylinders, hydraulic motors, pneumatic equipment, medical equipment, textile machinery, agricultural equipment, etc.

#### Microsection



Operating Performance	
Dry	Poor
Oil lubricated	Good
Grease lubricated	Good
Water lubricated	Poor
Process fluid lubricated	Poor

#### SP<sup>™</sup> Technical Data

Bearing Properties		Units	Value
General			
Maximum load, p	Static Dynamic	N/mm² N/mm²	250 120
Operating temperature	Min Max greased Max oil lubricated	0° 0° 0°	- 40 150 250
Greased / Oil Lubricated			
Maximum sliding speed, U		m/s	2,5
Maximum pU factor		N/mm <sup>2</sup> x m/s	2,8
Coefficient of friction f	Greased Oil lubricated		0,05 - 0,12 0,04 - 0,12
Recommendations			
Shaft surface roughness, Ra		μm	≤ 0,4
Shaft surface hardness	Normal For longer service life	HB	> 200 > 350

### DB<sup>™</sup> Bearing Material



#### STRUCTURE

Monometallic Bearing made from Cast Bronze with Solid Lubricant Inserts

#### CHARACTERISTICS

- Maintenance-free bearing material for heavy duty applications
- Excellent performance under high loads and intermittent operation
- Also available with graphite inserts for temperatures above 250°C

#### AVAILABILITY

**Bearing forms made to order:** Cylindrical bushes, flanged bushes, thrust washers, sliding plates, pintle bearings, half-bearings, axial and radial segment rings, self-aligning spherical bearings, customized bearing designs

#### **APPLICATIONS**

**Industrial:** Offshore industry, underwater equipment, bridges and civil engineering, iron and steel industry equipment, cranes and conveyors, deep and open cast mining equipment, construction and earthmoving equipment, etc.

#### Microsection



Operating Performance	
Dry	Good
Oil lubricated	Good
Grease lubricated	Good
Water lubricated	Good
Process fluid lubricated	Fair

#### DB<sup>™</sup> Technical Data

Bearing Properties		Units	Value
General			
Maximum load, p	Static Dynamic	N/mm² N/mm²	200 100
Operating temperature	Min Max	0° 0°	- 50 350
Dry			
Maximum sliding speed, U		m/s	0,5
Maximum pU factor		N/mm <sup>2</sup> x m/s	1,5
Coefficient of friction f			0,05 - 0,18
Recommendations			
Shaft surface roughness, Ra		μm	0,2 - 0,8
Shaft surface hardness		HB	> 200

### Solid Bronze Bearing Material



#### STRUCTURE

Solid Bronze Alloy Bearings According to ISO 4379

#### **CHARACTERISTICS**

- Conventional bearing material for lubricated applications in general engineering applications
- Suitable for oil and grease lubrication

#### AVAILABILITY

**Bearing forms made to order:** Cylindrical bushes with bronze alloy according to ISO 4379, special parts according to ISO, DIN or customer design, special alloys

#### **APPLICATIONS**

**Industrial:** Mechanical handling and lifting equipment, general and special engineering, agricultural equipment, textile machinery, automotive engineering, etc.

#### Microsection



<b>Operating Performand</b>	e
Dry	Not recommended
Oil lubricated	Good
Grease lubricated	Good
Water lubricated	Not recommended
Process fluid lubricated	Not recommended

#### Solid Bronze Technical Data

RoHS

Bearing Properties		Units	Value
General			
Maximum load, p	Static Dynamic	N/mm² N/mm²	200 100
Operating temperature	Min Max greased	°C ℃	- 40 140
Grease Lubriated			
Maximum sliding speed, U		m/s	2,5
Maximum pU factor		N/mm <sup>2</sup> x m/s	2,8
Coefficient of friction f			0,09 - 0,15
Recommendations			
Shaft surface roughness, Ra		μm	0,2 - 0,8
Shaft surface hardness		HB	> 350



### UNI<sup>™</sup> Self-Aligning Bearing Housing



#### STRUCTURE

Housing Material: **GGG40** Spherical Material: **16MnCr5** 

#### CHARACTERISTICS

- · Adjusting bearing for misalignment equalisation
- All-purpose as flange or pedestal bearing, suitable for high loads
- · Self-aligning spheric avoids edge load to the bearing
- Adjustable up to ± 5°
- Spheric is secured against distortion
- Depending on choice of housing, spherics and bearings, simple to most demanding bearing solutions are possible
- For optimum design solutions, various bearings from the GGB product program are applicable

#### AVAILABILITY

Made to order

#### **APPLICATIONS**

**Industrial:** Wind energy plants, car washes, cleaning machines, drum systems, bevelling equipment, handling systems, conveyor belts (pulleys), printing machines, heating and ventilation equipment, hoists, cranes, textile machinery, special machine engineering, bakery equipment, marine equipment

#### UNI<sup>™</sup> Technical Data

Load Limit Val	ues for Radial Forces			
Size	Bush ID	Max. Radial Load [N] (housing)	Max. Radial Load [N] (bolt)	Max. Shear Off Load [N] (bolt)
1	10 - 25	20 000	10 000	1 000
2	28 - 40	30 000	15 000	1 500
3	45 - 60	50 000	25 000	2 500
4	65 - 80	90 000	45 000	4 500
5	85 - 100	125 000	62 500	6 000

The given data for UNI bearing housings are valid for 12.9 screws (DIN EN 20898, part 1), since the housing stability exceeds the permissible load of the fixing screws.



### MINI<sup>™</sup> Self-Aligning Bearing Housing



#### STRUCTURE

Housing Material: AIMgSi12 Spherical Material: 9SMn28K Stainless and other materials available

#### CHARACTERISTICS

- Adjusting bearing for misalignment equalisation
- All-purpose as flange or pedestal bearing, suitable for high loads
- · Self-aligning spheric avoids edge load to the bearing
- Adjustable up to ± 5°
- Spheric is secured against distortion
- Depending on choice of housing, spherics and bearings, simple to most demanding bearing solutions are possible
- For optimum design solutions, various bearings from the GGB product program are applicable

#### AVAILABILITY

Made to order

#### **APPLICATIONS**

**Industrial:** Wind energy plants, car washes, cleaning machines, drum systems, bevelling equipment, handling systems, conveyor belts (pulleys), printing machines, heating and ventilation equipment, hoists, cranes, textile machinery, special machine engineering, bakery equipment, marine equipment

#### MINI<sup>™</sup> Technical Data

Load Limit Values for Radial Forces				
Size	Bush ID	Max. Radial Load [N] (housing)	Max. Radial Load [N] (bolt)	Max. Shear Off Load [N] (bolt)
0	8 - 15	10 000	5 000	500

The permissible loads for MINI bearings housings are defined by the housing stability or the strength of the fixing screws (6mm diameter), depending on the load direction.



### **EXALIGN™ Self-Aligning Bearing Housing**



#### STRUCTURE

Housing Material: **Cast Iron** Spherical Material: **Cast Iron** 

#### CHARACTERISTICS

- · Adjusting bearing for misalignment equalisation
- All-purpose as flange (EXALIGN<sup>™</sup> DF and FL) or pedestal bearing (EXALIGN<sup>™</sup> PB), suitable for high loads
- · Self-aligning spheric avoids edge load to the bearing
- Adjustable up to ± 5°
- Spheric is secured against distortion
- Depending on choice of housing, spherics and bearings, simple to most demanding bearing solutions are possible
- For optimum design solutions, various bearings from the GGB product program are applicable

#### AVAILABILITY

Made to order

#### **APPLICATIONS**

**Industrial:** Wind energy plants, car washes, cleaning machines, drum systems, bevelling equipment, handling systems, conveyor belts (pulleys), printing machines, heating and ventilation equipment, hoists, cranes, textile machinery, special machine engineering, bakery equipment, marine equipment


#### EXALIGN<sup>™</sup> Technical Data

Load Limit Values for Radial Forces		Type PB 2-Hole Pedestal Bearing	Type FL/DF 4-Hole/2-Hole Flange Bearing
Size	Bush ID	Max. radial load (N)	Max. radial load (N)
1	10 - 15	4 250	3 750
2	20 - 25	7 700	5 900
3	30	9 500	8 000
4	35 - 40	17 000	11 000
5	45	23 000	12 000
6	50	25 000	14 500
7	55 - 60	30 000	16 000
8	70 - 75	38 000	17 000
9	80 - 85	45 500	27 000
10	90 - 100	74 500	30 500

EXALIGN™ is a product of Cryptic Avris Ltd., Leicester, UK

59

### **Special Parts Capabilities**



Fully finished strip with countersinks



Ball half bearings



Slot bush with flange

Special strips



FlashClick<sup>®</sup> double flange bearing



Special half bearing



Gauge guide, deep-drawn, sliding layer outside



Special parts

In addition to our broad range of standard bearing solutions, GGB also has the capability to custom manufacture a variety of non-standard bearing configurations throughout our product range. Our materials and manufacturing engineers are available around the clock to work with our customers to identify and develop innovative solutions to their most demanding bearing challenges.

Non-standard configurations can be manufactured to any scale – even a single piece – using mono- and bimetallic, metal-polymer, solid polymer, filament wound and even turned parts.

We use a variety of techniques, including machining, stamping, water jet cutting, deep drawing and injection molding to meet our customers' requirements, typically with very short lead times and an affordable pricing structure.

As with our standard bearing solutions, non-standard components are manufactured under DIN/ISO 14001 and ISO/TS 16949 quality management systems. We can also provide factory certifications and test reports for initial samples according to customer specifications.

Contact our technical support team anytime to discuss how we can develop a non-standard bearing solution for your application.



#### **Bearing Application Data Sheet**

Not sure which GGB part fits your application requirements? Go to ggbpartfinder.com to complete a Bearing Application Data Sheet online, and one of our GGB bearing specialists will reach out to you with recommended options that meet your application requirements. You can also complete the form below and share it with your GGB sales person or distributor representative.

#### DATA FOR BEARING DESIGN CALCULATION

#### Application: \_\_\_\_\_ Quantity: \_\_\_\_\_ New Design Project / No.:

#### **DIMENSIONS** (mm)

Inside diameter	Di
Outside diameter	D <sub>o</sub> ¦
Length	в
Flange diameter	Dfl
Flange thickness	Bfl
Wall thickness	ST
Length of slideplate	L
Width of slideplate	W
Thickness of slideplate	Ss

#### LOAD

Radial load	F
static [N]	dynamic [N]
Axial load	F
static [N]	dynamic [N]
Specific load	p
radial [MPa]	axial [MPa]

#### MOVEMENT

Rotational speed	N [1/min]
Speed	U [m/s]
Length of stroke	L <sub>s</sub> [mm]
Frequency of stroke	[1/min]
Oscillating cycle	φ [°]
Oscillating frequence	N <sub>osz</sub> [1/min]

#### MATING SURFACE

Material		   
Hardness	HB/HRC	1
Surface finish	Ra [µm]	1 1 1

#### **CUSTOMER INFORMATION**

Company	
Street	
City / State / Province / Post Code	! 
Telephone	Fax
Name	
Email Address	Date

#### **FITS & TOLERANCES**


#### Shaft D Bearing housing D<sub>H</sub> **OPERATING ENVIRONMENT** Ambient temperature T<sub>amb</sub>[°]

- Housing with good heating transfer properties Light pressing or insulated housing with poor
- Non metal housing with poor heat transfer properties

heat transfer properties

Alternate operation in water and dry

#### LUBRICATION



#### SERVICE HOURS PER DAY

η

 $L_{H}[h]$ 

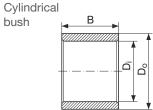
Continuous operation
Intermittent operation
Operating time
Days per year

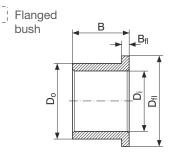
#### SERVICE LIFE

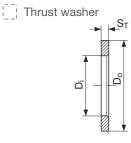
Required service life

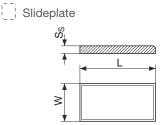



bush











### **Product Information**

GGB gives an assurance that the products described in this document have no manufacturing errors or material deficiencies.

The details set out in this document are registered to assist in assessing the material's suitability for the intended use. They have been developed from our own investigations as well as from generally accessible publications. They do not represent any assurance for the properties themselves.

Unless expressly declared in writing, GGB gives no warranty that the products described are suited to any particular purpose or specific operating circumstances. GGB accepts no liability for any losses, damages or costs however they may arise through direct or indirect use of these products.

GGB's sales and delivery terms and conditions, included as an integral part of quotations, stock and price lists, apply absolutely to all business conducted by GGB. Copies can be made available on request.

Products are subject to continual development. GGB retains the right to make specification amendments or improvements to the technical data without prior announcement.

Edition 2015 (This edition replaces earlier editions which hereby lose their validity).

### Statement Regarding Lead Content in GGB Products & EU Directive Compliance

GGB is committed to adhering to all U.S., European and international standards and regulations with regard to lead content. We have established internal processes that monitor any changes to existing standards and regulations, and we work collaboratively with customers and distributors to ensure that all requirements are strictly followed. This includes RoHS and REACH guidelines.

GGB makes it a top priority to operate in an environmentally conscious and safe manner. We follow numerous industry best practices, and are committed to meeting or exceeding a variety of internationally recognized standards for emissions control and workplace safety.

Each of our global locations has management systems in place that adhere to ISO TS 16949, ISO 9001, ISO 14001, ISO 50001 and OHSAS 18001 quality regulations.

All of our certificates can be found here: http://www.ggbearings.com/en/company/certificates. A detailed explanation of our commitment to REACH and RoHS directives can be found at www.ggbearings.com/en/ company/quality-and-environment.

GGBEARINGS.COM

#### Fabrication

At temperatures up to 250°C the polytetrafluroethylene (PTFE) present in the lining material is completely inert so that even on the rare occasions in which DP4<sup>®</sup>, DP4-B<sup>™</sup>, DP10<sup>™</sup> or DP11<sup>™</sup> bushes are drilled or sized after assembly there is no danger in boring or burnishing.

At higher temperatures however, small quantities of toxic fumes can be produced and the direct inhalation of these can cause an influenza type of illness which may not appear for some hours but which subsides without after-effects in 24-48 hours.

Such fumes can arise from PTFE particles picked up on the end of a cigarette. Therefore smoking should be prohibited where DP4<sup>®</sup>, DP4-B<sup>™</sup>, DP10<sup>™</sup> or DP11<sup>™</sup> are being machined.





an EnPro Industries company

The Global Leader in High Performance Bearing Solutions

#### **GGB UK**

Wellington House, Starley Way Birmingham International Park UK-Birmingham B37 7HB Tel. +44 121 767 9100 • Fax +44 121 781 7313 email: greatbritain@ggbearings.com • www.ggbearings.com



PP100ENG07-15UK